

July 2023





Management Team





Ken Branch General Manager 5 years Supporting WKU



Mark Allen Energy Manager 4 years Supporting WKU



Kyle Davenport Campus Services 6 years Supporting WKU



Angie Jackson Business Operations 28 years Supporting WKU



Dan Uhls Maintenance Services 8 years Supporting WKU



Randall Farris HRL Operations 4 years Supporting WKU



Jennifer Mcleod Sodexo HR 10 years Supporting WKU



Kenny Johnson Environmental Services 2 years Supporting WKU



Ray Murillo HRL Manager 4 years Supporting WKU



Ronnie Allerkamp Training and Safety 1 year Supporting WKU



Gerald Belcher Environmental Services 8 years Supporting WKU



Carla Nally HRL Managers 10 years Supporting WKU



Maintenance Services

Completed Projects



What: Office suite renewal at Cherry Hall (CH)

Issue Addressed: Two office suites at CH had significant water damage from a roof leak. Repairs to the plaster were conducted, the rooms were painted, and had a LED conversion. This was a condition-based renewal.

Funding: \$3,196 (320204)

Method: DFM WKU Personnel



What: Domestic Water leaks in Academic Complex (AC)

Issue Addressed: The domestic water system at AC had developed numerous leaks over time – most concerning was directly over the main gear. We took the opportunity of the water being down to put in isolation valves. This was a condition-based renewal.

Funding: \$17,981 (320204)

Method: Outsource (Ritter)

Maintenance Services

Completed Projects



What: Recoat of Jody Richards Hall (JRH) roof

Issue Addressed: The JRH roof had reached a point of needing a service-life renewal The failed spots were removed/replaced and the entire roof was recoated. The skylights were sealed, cleaned, and conditioned. A 20-year no-leak warranty was acquired. This was a condition-based renewal.

Funding: \$987,771 (AP)

Method: Outsource (WTI)



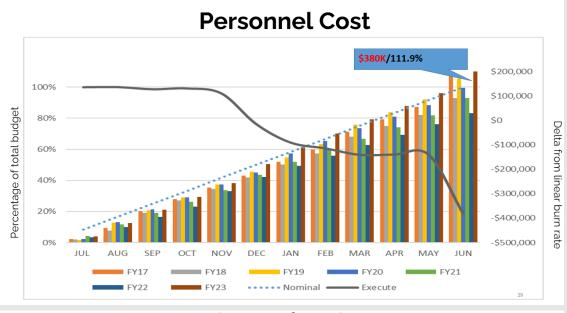
What: Gilbert Hall Drainage

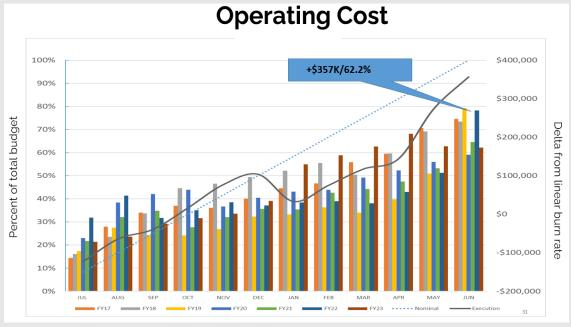
Issue Addressed: Buildup of water and mud at the entrance to Gilbert. The site grade was improved, old construction debris was removed, a gutter drain was installed, sod was installed, and a stone water-way was installed to control erosion in front of the building This was a condition-based renewal.

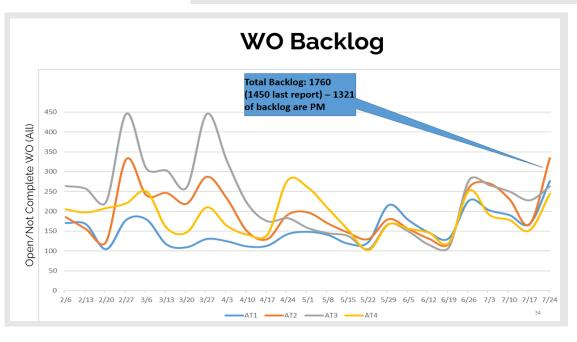
Funding: \$15,965 (191981)

Method: Outsource (Kramer)

Maintenance Services







Plant Operations

Usage down with prices down

Electric Cost and Usage 4 300 000 4,100,000 3,900,000 3,700,000 \$400,000 3,500,000 3,300,000 3,100,000 2,900,000 \$250.000 2.700.000 2,500,000 11/21 Electric Cost per kWh \$0.12 \$0.11 \$0.11 \$0.10 \$0.10 \$0.10 \$0.10 \$0.09 \$0.09 \$0.08 \$0.09 \$0.08 \$0.08 \$0.07 1/22 8/21 10/21 11/21 2/22 3/22 6/22

Demand trends upward, winter prices lower

Gas

14,000 12,000 10,000

\$0.00

Gas Cost and Usage 500.000 \$250,000 \$150,000 300,000 100.000 \$50,000 - 21/22 Natural Gas Cost Gas Cost per Therm \$1.30 \$1.10 \$0.90 \$0.73 \$0.50 \$0.30 \$0.10 10 11 02 -21/22 Natural Gas Cost/Therm 22/23 Natural Gas Cost/Therm

Water Cost and Usage

22/23 Water Cost/ccf

\$40,000

\$30,000

\$20.000

\$10,000

\$2.88

8,000
4,000
2,000
0 07 08 09 10 11 12 01 02 03 04 05
— 21/22 Water (ccf) — 22/23 Water (ccf) — Total 21/22 Cost — Total 22/23 Cost

Water Cost per ccf

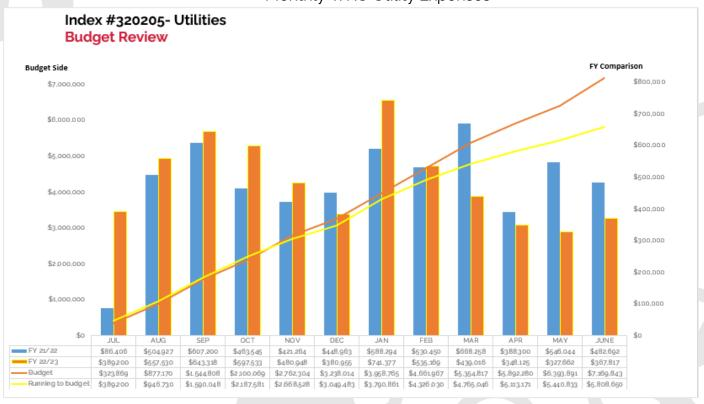
\$7.00
\$6.00
\$5.00
\$5.00
\$5.00
\$5.00
\$5.00
\$5.00
\$5.00
\$5.00
\$5.00
\$5.00
\$5.00
\$5.00
\$5.00
\$5.00
\$5.00
\$5.00
\$5.00
\$5.00
\$5.00
\$5.00
\$5.00
\$5.00
\$5.00
\$5.00
\$5.00
\$5.00
\$5.00
\$5.00
\$5.00
\$5.00
\$5.00
\$5.00
\$5.00
\$5.00
\$5.00
\$5.00
\$5.00
\$5.00
\$5.00
\$5.00
\$5.00
\$5.00
\$5.00
\$5.00
\$5.00
\$5.00
\$5.00
\$5.00
\$5.00
\$5.00
\$5.00
\$5.00
\$5.00
\$5.00
\$5.00
\$5.00
\$5.00
\$5.00
\$5.00
\$5.00
\$5.00
\$5.00
\$5.00
\$5.00
\$5.00
\$5.00
\$5.00
\$5.00
\$5.00
\$5.00
\$5.00
\$5.00
\$5.00
\$5.00
\$5.00
\$5.00
\$5.00
\$5.00
\$5.00
\$5.00
\$5.00
\$5.00
\$5.00
\$5.00
\$5.00
\$5.00
\$5.00
\$5.00
\$5.00
\$5.00
\$5.00
\$5.00
\$5.00
\$5.00
\$5.00
\$5.00
\$5.00
\$5.00
\$5.00
\$5.00
\$5.00
\$5.00
\$5.00
\$5.00
\$5.00
\$5.00
\$5.00
\$5.00
\$5.00
\$5.00
\$5.00
\$5.00
\$5.00
\$5.00
\$5.00
\$5.00
\$5.00
\$5.00
\$5.00
\$5.00
\$5.00
\$5.00
\$5.00
\$5.00
\$5.00
\$5.00
\$5.00
\$5.00
\$5.00
\$5.00
\$5.00
\$5.00
\$5.00
\$5.00
\$5.00
\$5.00
\$5.00
\$5.00
\$5.00
\$5.00
\$5.00
\$5.00
\$5.00
\$5.00
\$5.00
\$5.00
\$5.00
\$5.00
\$5.00
\$5.00
\$5.00
\$5.00
\$5.00
\$5.00
\$5.00
\$5.00
\$5.00
\$5.00
\$5.00
\$5.00
\$5.00
\$5.00
\$5.00
\$5.00
\$5.00
\$5.00
\$5.00
\$5.00
\$5.00
\$5.00
\$5.00
\$5.00
\$5.00
\$5.00
\$5.00
\$5.00
\$5.00
\$5.00
\$5.00
\$5.00
\$5.00
\$5.00
\$5.00
\$5.00
\$5.00
\$5.00
\$5.00
\$5.00
\$5.00
\$5.00
\$5.00
\$5.00
\$5.00
\$5.00
\$5.00
\$5.00
\$5.00
\$5.00
\$5.00
\$5.00
\$5.00
\$5.00
\$5.00
\$5.00
\$5.00
\$5.00
\$5.00
\$5.00
\$5.00
\$5.00
\$5.00
\$5.00
\$5.00
\$5.00
\$5.00
\$5.00
\$5.00
\$5.00
\$5.00
\$5.00
\$5.00
\$5.00
\$5.00
\$5.00
\$5.00
\$5.00
\$5.00
\$5.00
\$5.00
\$5.00
\$5.00
\$5.00
\$5.00
\$5.00
\$5.00
\$5.00
\$5.00
\$5.00
\$5.00
\$5.00
\$5.00
\$5.00
\$5.00
\$5.00
\$5.00
\$5.00
\$5.00
\$5.00
\$5.00
\$5.00
\$5.00
\$5.00
\$5.00
\$5.00
\$5.00
\$5.00
\$5.00
\$5.00
\$5.00
\$5.00
\$5.00
\$5.00
\$5.00
\$5.00
\$5.00
\$5.00
\$5.00
\$5.00
\$5.00
\$5.00
\$5.00
\$5.00
\$5.00
\$5.00
\$5.00
\$5.00
\$5.00
\$5.00
\$5.00
\$5.00
\$5.00
\$5.00
\$5.00
\$5.00
\$5.00
\$5.00
\$5.00
\$5.00
\$5.00
\$5.00
\$5.00
\$5.00
\$5.00
\$5.00
\$5.00
\$5.00
\$5.00
\$5.00
\$5.00
\$5.00
\$5.00
\$5.00
\$5.00
\$5.00
\$5.00
\$5.00
\$5.00
\$5.00
\$5.00
\$5.00
\$5.00
\$5.00
\$5.00
\$5.0

Usage upward, prices rising

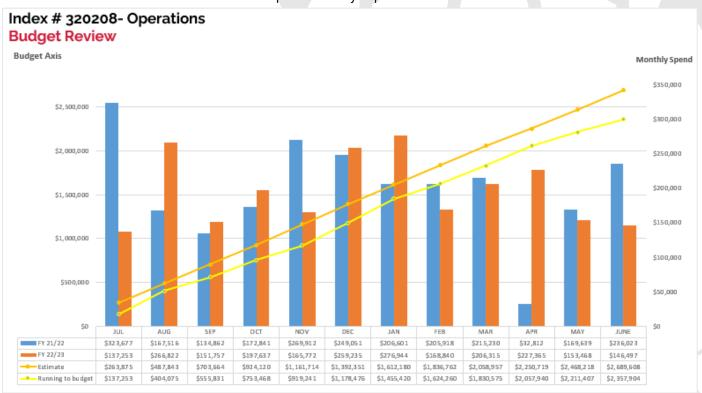
Plant Operations

Budget Reviews

Monthly WKU Utility Expenses



Plant Ops Monthly Operational Costs



Campus Services

Completed Projects

What: Storm Clean-Up


Issue Addressed: Several limbs

down from high winds

Funding: 320206

Method: DFM Personnel





What: Pressure Washing

Issue Addressed: Clean up dirt/debris off the knee walls and cap stones around DSU

Funding: 320206

Method: DFM Personnel

What: Removal of shrubs/trees from winter kill

Issue Addressed: Sustained below-freezing temperatures during December caused multiple shrubs and trees to die off

Funding: 320206

Method: DFM

Personnel/Contractor



Housing and Residence Life

Completed Projects



Location: Pearce Ford Tower

(PFT)

What: Fan-Coil Repairs

Issue Addressed: Replaced leaking/failed drain pans

Funding: Student Life Foundation

Method: WKU personnel

Location: Hilltopper Hall - Grill

What: Task Lighting Failure

Issue Addressed: Waterdamaged lighting fixtures

Funding: Student Life Foundation

 $\textbf{Method} : \ \ \textbf{WKU personnel}$





∤fter



Housing and Residence Life

Completed Projects



Location: Gilbert Hall

What: Interior wall repairs

Issue Addressed: Damaged

baseboard replaced.

Funding: Student Life Foundation

Method: WKU personnel



Location: Normal Hall

What: Ceiling Tile Replacements

Issue Addressed: Resident

vandalism

Funding: Student Life Foundation

Method: WKU personnel







Safety and Training

June Safety Training

- ✓ Heat Exposure
- ✓ Slip Trip Fall

July Safety Training

- ✓ Gas Cylinder & Gas Leaks
- ✓ Prevention of Sexual Harassment

DFM Incidents by Fiscal Year

		FY 18		FY19		FY 20		FY 21		FY 22		FY 23		FY 24	
Area	Inc	LT	Inc	LT	Inc	LT	Inc	LT	Inc	LT	Inc	LT	Inc	LT	
Kenny/Gerald (ESA)	3	1	6	2	6	1	7	1	6	1	3	0			
Randall (ESA)	1	0	3	0	1	0	3	0	2	1	2	0			
Kyle	1	0	2	0	4	0	3	0	0	0	1_	0			
Dan	4	1	3	1	1	1	0	0	0	0	1	0			
Randall (M)	3	2	0	0	1	0	0	0	2	1	2	0			
Mark	2	0	0	0	0	0	3	1	1	0	1	0			
Angie	0	0	0	0	0	0	0	0	0	0	0	0			
Total	14	4	14	3	13	2	16	2	11	3	10	0	0	0	

FY23 DFM Safety Incidents by Month

	Ju	اد	Αι	ıg	Se	ep	0	ct	No	ov	D	ec	Ja	ın	Fe	eb	Ma	rch	А	pr	M	ay	Ju	ın	То	tal
	Inc	LT	Inc	LT	Inc	LT	Inc	LT	Inc	LT																
FY 18	1	0	1	1	1	0	3	1	0	0	0	0	2	2	2	0	1	0	1	0	2	0	0	0	14	4
FY 19	2	1	3	1	1	0	1	0	1	0	0	0	3	0	0	0	0	0	1	0	2	1	0	0	14	3
FY 20	1	0	1	0	0	0	5	0	1	0	0	0	1	0	0	0	1	0	0	0	0	0	3	2	13	2
FY 21	3	1	1	0	1	0	1	0	2	1	2	0	0	0	1	0	3	0	0	0	0	0	2	0	16	2
FY 22	1	0	2	0	3	1	0	0	2	0	1	1	0	0	0	0	0	0	1	0	0	0	1	0	11	3
FY 23	1	0	0	0	1	0	2	0	3	0	0	0	1	0	1	0	1	0	0	0	0	0	0	0	10	0
FY 24	0	0	0	0	0	0	0	0	0	0	0	0	0	0	0	0	0	0	0	0	0	0	0	0	0	0





Business Operations

Work Order Statistics by Category

Period 07/01/2023 through 07/31/2024

	Period 07/01	/2023 th	nrough 07/3	1/2024								
Status of Work Orders Scheduled During Report Period Work Orders Completed during Report Period												
Category	Scheduled		Open	durir	mpleted ng Report Period	Scheduled Prior to	Total Completed					
		#	%	#	%	7/1/2023						
C001 - Not Used	0	0	0.0	0	0.0	0	0					
C018 - Misc Electrical	0	0	0.0	0	0.0	0	0					
F002 - Electrical Equip	104	34	32.7	70	67.3	5	75					
F005 - Fire & life safety equip	4	1	25.0	3	75.0	1	4					
F009 - HVAC Installations	1528	580	38.0	948	62.0	79	1027					
F010 - Mechanical Equip	128	63	49.2	65	50.8	36	101					
F011 - Heating Systems	3	2	66.7	1	33.3	2	3					
F012 - Elevators & Escalators	10	5	50.0	5	50.0	2	7					
F013 - Gas Installations	3	3	100.0	0	0.0	5	5					
F016 - Doors	30	15	50.0	15	50.0	20	35					
F019 - Signage	0	0	0.0	0	0.0	0	0					
F024 - Audio Visual	0	0	0.0	0	0.0	0	0					
F025 - Site Infrastructure	8	2	25.0	6	75.0	1	7					
F027 - Control Panels	7	5	71.4	2	28.6	0	2					
Fo28 - Generators	57	34	59.6	23	40.4	14	37					
F029 - Lifting Equip	0	0	0.0	0	0.0	0	0					
F032 - A/C Equipment	89	55	61.8	34	38.2	1	35					
F037 - Pipework	157	63	40.1	94	59.9	8	102					
Fo38 - Pumps	84	45	53.6	39	46.4	7	46					
Fo39 - Chillers	40	3	7.5	37	92.5	0	37					
F045 - Appliances	4	0	0.0	4	100.0	0	4					
F047 - Sewerage	7	7	100.0	0	0.0	4	4					
F055 - Inspections	0	0	0.0	0	0.0	1	1					
F059 - Grounds Equipment	93	37	39.8	56	60.2	25	81					
F062 - Tools	0	0	0.0	0	0.0	2	2					
F064 - Hospital Equipment	0	0	0.0	0	0.0	0	0					
Fo66 - Lighting	0	0	0.0	0	0.0	0	0					
Fo68 - Fuel	1	0	0.0	1	100.0	0	1					
F070 - Compressors	11	3	27.3	8	72.7	0	8					
F072 - Tanks	14	0	0.0	14	100.0	1	15					
F076 - Paint Equipment	1	1	100.0	0	0.0	1	1					
-none-	1154	311	26.9	843	73.1	188	1031					
Total:	3537	1269	35.9%	2268	64.1%	403	2671					

78%PRO work orders completed

58.9%PM work orders completed

70.6%RM work orders completed

Work Order Statistics by Work Type Period 07/01/2023 through 07/31/2023

	Status of Work	Work Orders Completed during Report Period					
Work Type	Scheduled	Open as of 7/31/2	023		ed during : Period	Scheduled Prior to	Total Completed
	Scrieduled	#	%	#	%	7/1/2023	Total Completed
PM	2344	964	41.1	1380	58.9	163	1543
PMMAND	0	0	0.0	0	0.0	1	1
PRO	687	151	22.0	536	78.0	145	681
PROJ	6	2	33.3	4	66.7	2	6
QUOTE	0	0	0.0	0	0.0	0	0
RM	489	144	29.4	345	70.6	90	435
SAF	0	0	0.0	0	0.0	1	1
SP	11	8	72.7	3	27.3	1	4
Total:	3537	1269	35.9%	2268	64.1%	403	2671




Employee and Community Engagement

July 4th Independence Day



July

DFM welcomes a new student worker, **Peyton Hess** (image A) for the fall semester. DFM is also excited about the return of student worker, Carrie Updegraff (image B), from her study abroad in Ireland.











July Staff Star Awards

Each month, WKU Staff Senate honors staff members from across WKU with the Christopher Ware Staff Star Award. Named in memory of the late Christopher Ware Sr., this award honors individuals who make a positive impact on WKU's campus.



July 2023 Recognition Tia Ackzien
Parking Operations Specialist



July 2023 Recognition



Chad Lawhorn
Housing Area Coordinator

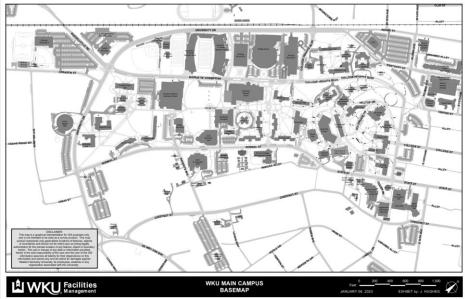


Staff Star *
AWARD WKU

July 2023 Recognition Cathy Cook
Student Employment Coordinator







Our Mission

Guided by our shared value, each one of us is fully empowered to consistently exceed the expectations of the university to insure a safe, clean and stimulating learning, working and living environment for all involved. To this end, we will provide the most efficient and effective routine and preventative maintenance services needed to support the strategic goals of Western Kentucky University.

