EXAMPLE VIEW Facilities Management

Monthly Report

September 2023



Management Team





Ken Branch General Manager 5 years Supporting WKU



Mark Allen **Energy Manager** 4 years Supporting WKÜ



Angie Jackson

Business Operations

Dan Uhls Maintenance Services 8 years Supporting





Kenny Johnson

Ronnie Allerkamp Training and Safety 1 year Supporting WKÙ



Gerald Belcher Environmental Services 8 years Supporting WKÜ



Carla Nally HRL Managers 10 years Supporting WKÙ





Kyle Davenport Campus Services 6 years Supporting WKU



Randall Farris **HRL** Operations 4 years Supporting WKÜ



Ray Murillo HRL Manager 4 years Supporting WKU




2 years Supporting WKÜ





Maintenance Services

Completed Projects



What: Room converted from storage to classroom.

Issue Addressed: Storage to classroom at Grise. Included a patch/paint, grid refurbishment, some electrical work, and ceiling tiles. This was a condition-based renewal.

Funding: \$1993

Method: DFM WKU Personnel/Outsource (AT2/Auto Shop/Randy's)

What: Replacement of flooring in one of the bridge entry ways at FAC.

Issue Addressed: The winter freeze resulted in water on the cork and carpet flooring at FAC. This was a condition-based renewal.

Funding: \$1023

Method: Outsource (Red Carpet Shop)



Completed Projects





What: Replacement of College High Hall (COHH) Generator.

Issue Addressed: The COHH generator failed due to an internal engine issue (water passing between the cylinders). Generac was unable to service their equipment (Ford triton V10). Replacement of the entire unit was deemed financially prudent. This was a condition-based renewal.

Funding: \$67063 (AP)

Method: Outsource (R&S Electric/Kone)



What: Roof rip/replace on the Pioneer Log Cabin (PIO)

Issue Addressed: The existing roof on the PIO cabin had reached the end of life and had started to blow up/leak. This was a condition-based renewal.

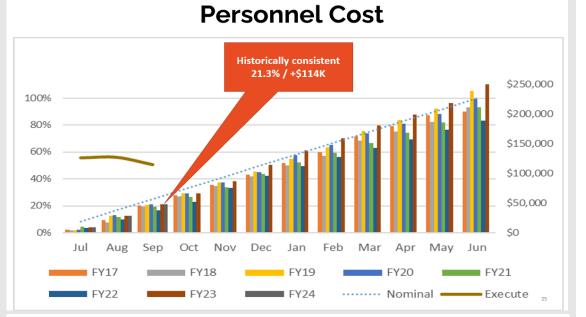
Funding: \$9541/\$462 /sq

Method: Outsource (Hale Roofing)



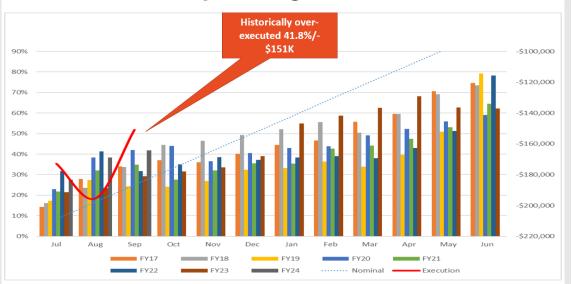
Maintenance Services

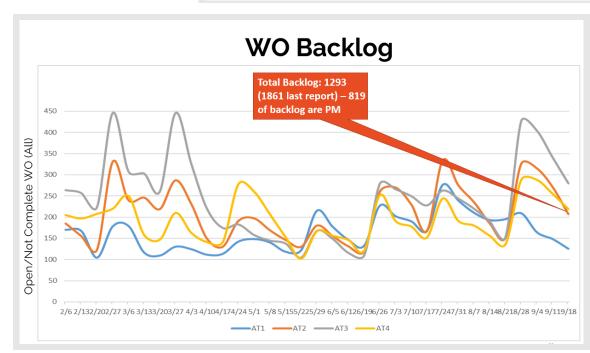
Over-execution of personnel funds caused by unfunded/ underfunded positions and unfunded overtime



Operating Funds

Over-execution of operation cost created by income levels less than budgeted numbers

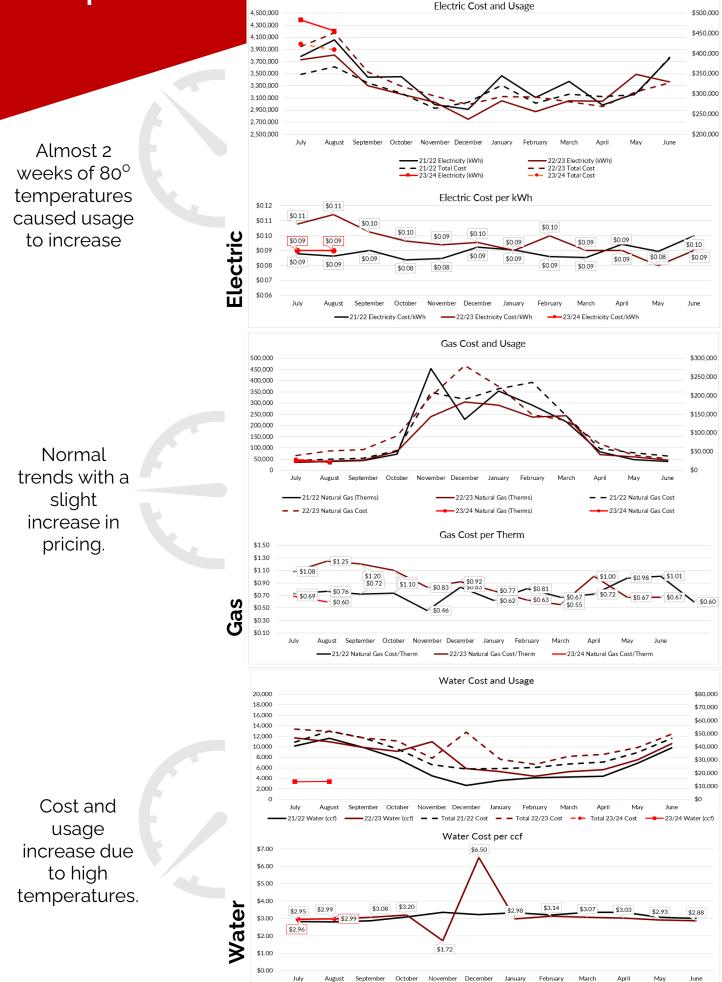




Backlogs are seasonally consistent (year-over-year). Incremental growth in backlog attributed to reduced resources



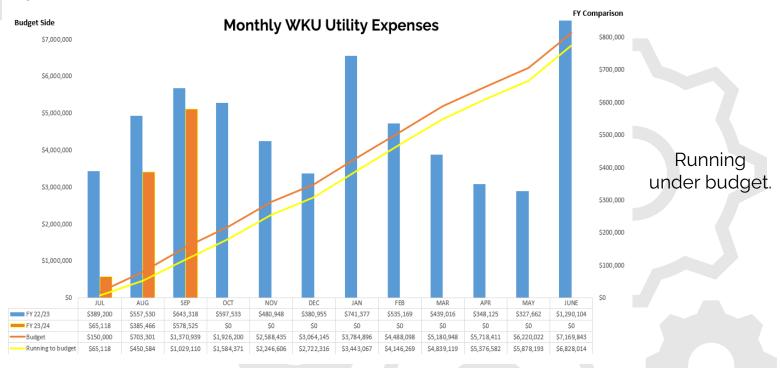
Plant Operations



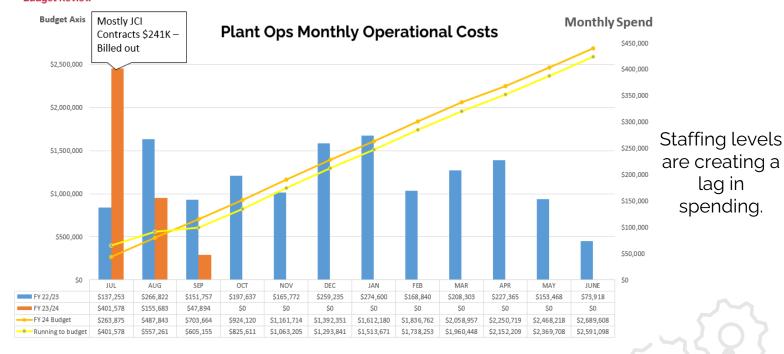
y August September October November December January February March April May June ——21/22 Water Cost/ccf ——22/23 Water Cost/ccf →—23/24 Water Cost/ccf **Plant Operations**

Budget Reviews

Index #320205- Utilities Budget Review



Index # 320208- Operations Budget Review





Completed Projects



What: Installation of picnic table area at Clinical Education Complex (CEC)

Issue Addressed: CEC requested a picnic area adjacent to their building. Location was agreed upon for installation of table on alley side of building.

Funding: \$300

Method: WKU Grounds Crew (CSG)



Housing and Residence Life

Before

Location: KY Street Apartment

What: DHW Piping

Issue Addressed: Replaced leaking section of PEX and copper piping

Funding: Student Life Foundation

Method: WKU Personnel

Location: Gilbert Hall

What: DHW Supply Piping

Issue Addressed: Replaced failed section of discharge piping from DHW boiler

Funding: Student Life Foundation

Method: Outsourced



Completed Projects









Housing and Residence Life

Completed Projects





Location: KY Street Apartment

What: Inoperable Resident Stove

Issue Addressed: Replaced failed control board

Funding: Student Life Foundation

Method: WKU personnel

Location: Housing Offices

What: Condensation Leaks

Issue Addressed: Replaced damaged insulation in ceiling-mounted unit

Funding: Student Life Foundation

Method: WKU personnel





After





Safety and Training

August Safety Training

- ✓ Maintaining Good Housekeeping
- ✓ Confined Space
- ✓ Fall Protection
- ✓ Aerial Lifts

September Safety Training

- ✓ Slip Trip Fall
- ✓ Lock Out Tag Out
- ✓ Ladder Safety

DFM Incidents by Fiscal Year

	FY 18		FY19		FY 20		FY 21		FY 22		FY 23		FY 23	
Area														
	Inc	LT	Inc	LT	Inc	LT	Inc	LT	Inc	LT	Inc	LT	Inc	LT
E & G	3	1	6	2	6	1	7	1	6	1	3	0		
HRL	1	0	3	0	1	0	3	0	2	1	2	0	1	
Campus Services	1	0	2	0	4	0	3	0	0	0	_1_	0		
Maintenance	4	1	3	1	1	1	0	0	0	0	1	0	1	
HRL (M)	3	2	0	0	1	0	0	0	2	1	2	0		
Plant Operations	2	0	0	0	0	0	3	1	1	0	1	0	1	
Fiscal Services	0	0	0	0	0	0	0	0	0	0	0	0		
Total	14	4	14	3	13	2	16	2	11	3	10	0	3	0

FY23 DFM Safety Incidents by Month

	J	ul	Au	ıg	Se	≥p	0	ct	N	ov	D	ec	Ja	in	Fe	eb	Ma	rch	A	pr	M Curi		Ju	ın	То	tal
	Inc	LT	Inc	LT	Inc	LT	Inc	LT	Inc	LT	Inc	LT	Inc	LT	Inc	LT	Inc	LT	Inc	ιт	Inc	ιт	Inc	LT	Inc	LT
FY 18	1	0	1	1	1	0	3	1	0	0	0	0	2	2	2	0	1	0	1	0	2	0	0	0	14	4
FY 19	2	1	3	1	1	0	1	0	1	0	0	0	3	0	0	0	0	0	1	0	2	1	0	0	14	3
FY 20	1	0	1	0	0	0	5	0	1	0	0	0	1	0	0	0	1	0	0	0	0	0	3	2	13	2
FY 21	3	1	1	0	1	0	1	0	2	1	2	0	0	0	1	0	3	0	0	0	0	0	2	0	16	2
FY 22	1	0	2	0	3	1	0	0	2	0	1	1	0	0	0	0	0	0	1	0	0	0	1	0	11	3
FY 23	1	0	0	0	1	0	2	0	3	0	0	0	1	0	1	0	1	0	0	0	0	0	0	0	10	0
FY 24	1	0	1	0	1	0	0	0	0	0	0	0	0	0	0	0	0	0	0	0	0	0	0	0	3	0
	+		1		+																					
Trend	<u>`</u>																								•	

Month	Cause	Category
Aug	Crushed & Lacerated Finger	Caught in
July	Open Chem bottle, Splash in Eyes	Chemical Exposure
Sept	Trip	Slip Trip Fall

Business Operations

Work Order Statistics by Category Period 09/01/2023 through 09/30/2023

Status of Work Ord	Work Orders Completed during Report Period							
Category	Scheduled	c	Open		eted during ort Period	Scheduled Prior to	Total Completed	
		#	%	#	%	9/01/2023		
C001 - Not Used	0	0	0.0	0	0.0	0	0	
C018 - Misc Electrical	0	0	0.0	0	0.0	0	0	
C023 - Boiler Locked out	0	0	0.0	0	0.0	0	0	
F002 - Electrical Equip	94	41	43.6	53	56.4	1	54	
F005 - Fire & life safety equip	6	3	50.0	3	50.0	1	4	
F009 - HVAC Installations	1763	1294	73.4	469	26.6	44	513	
F010 - Mechanical Equip	136	78	57.4	58	42.6	30	88	
F011 - Heating Systems	8	8	100.0	0	0.0	3	3	
F012 - Elevators & Escalators	15	11	73.3	4	26.7	1	5	
F013 - Gas Installations	4	2	50.0	2	50.0	3	5	
F016 - Doors	27	1	3.7	26	96.3	37	63	
F019 - Signage	0	0	0.0	0	0.0	0	0	
F024 - Audio Visual	0	0	0.0	0	0.0	0	0	
F025 - Site Infrastructure	7	6	85.7	1	14.3	3	4	
F027 - Control Panels	4	2	50.0	2	50.0	3	5	
F028 - Generators	63	23	36.5	40	63.5	12	52	
F029 - Lifting Equip	1	0	0.0	1	100.0	0	1	
F032 - A/C Equipment	52	48	92.3	4	7.7	9	13	
F037 - Pipework	155	100	64.5	55	35.5	40	95	
F038 - Pumps	91	37	40.7	54	59.3	6	60	
F039 - Chillers	29	25	86.2	4	13.8	1	5	
F047 - Sewerage	7	7	100.0	0	0.0	2	2	
F048 - Medical Gas	2	1	50.0	1	50.0	1	2	
F059 - Grounds Equipment	80	30	37.5	50	62.5	43	93	
F062 - Tools	6	4	66.7	2	33.3	0	2	
F064 - Hospital Equipment	1	1	100.0	0	0.0	0	0	
F066 - Lighting	4	1	25.0	3	75.0	1	4	
F070 - Compressors	5	3	60.0	2	40.0	0	2	
F072 - Tanks	10	3	30.0	7	70.0	4	11	
-none-	1121	327	29.2	794	70.8	275	1069	
Total:	3691	2056	55.7%	1635	44.3%	520	2155	

77.6% PRO work orders completed

32.9% PM work orders completed

66.7% RM work orders completed

Work Order Statistics by Work Type

Period 09/01/2023 through 09/30/2023

Status o	f Work Orders Sc	heduled c	luring Rep	oort Perio	Work Orders Completed during Report Period				
Work Type	Scheduled		n as of /2023	during	oleted Report riod	Scheduled Prior to	Total Completed		
		#	%	#	%	09/01/2023	Completed		
СМ	0	0	0.0	0	0.0	0	0		
NCW	1	1	100.0	0	0.0	0	0		
PM	2604	1748	67.1	856	32.9	295	1151		
PMMAND	3	3	100.0	0	0.0	0	0		
PRO	541	121	22.4	420	77.6	94	514		
PROJ	14	7	50.0	7	50.0	5	12		
QUOTE	0	0	0.0	0	0.0	0	0		
RM	501	167	33.3	334	66.7	119	453		
SAF	0	0	0.0	0	0.0	0	0		
SP	27	9	33.3	18	66.7	7	25		
otal:	3691	2056	55.7%	1635	44.3%	520	2155		



UNCLUE Facilities Management

Department of Facilities Management

Athletics & Parking

Our Mission

Guided by our shared value, each one of us is fully empowered to consistently exceed the expectations of the university to insure a safe. clean and stimulating learning, working and living environment for all involved. To this end, we will provide the most efficient and effective routine and preventative maintenance services needed to support the strategic goals of Western Kentucky University.

