


BOARD OF REGENTS' ACTION:

APPROVE THE 2014-15
OPERATING BUDGET
INCLUDING THE TUITION
AND FEES SCHEDULE.



TUITION AND MANDATORY STUDENT FEES SCHEDULE PER SEMESTER

			Summer 2015/	
	EX. 2014	TIV 401 F		
Student Level/Enrollment	<u>FY 2014</u>	FY 2015	Rate per Credit Hour	
Undergraduate				
Resident*	\$4,361	\$4,570	\$381	
Nonresident	11,124	11,676	973	
International	11,448	12,000	1,000	
Incentive	5,784	6,072	506	
	-,	-,		
Graduate (Per Credit Hour)				
Resident	490	515	515	
Nonresident, International	962	962	962	
Nonresident, Domestic	640	691	691	
		0,7 1	0 , 1	
Doctorate, Nurse Practitioner (Per Credit Hour)				
Resident	590	620	620	
Nonresident	737	775	775	
		,,,	,	
Doctorate, Physical Therapy (Per Credit Hour)				
Resident	590	620	620	
Nonresident	737	775	775	

^{*}Resident rate increase of 4.8 percent.

TUITION AND MANDATORY STUDENT FEES SCHEDULE PER SEMESTER

Student Level/Enrollment F	Y 2014	<u>FY 2015</u>	Summer 2015/ Rate per Credit Hour
Professional MBA**			
Continuing Students	4,794	5,034	
New Students	5,034	5,285	
Distance Learning (Per Credit Hour)**			
Undergraduate	445	463	463
Graduate (Excluding DNP and DPT)	588	618	618
Active Military (Per Credit Hour)**	250	250	250
Dual Credit (Per Credit Hour)**	70	70	70
WKU On Demand (Per Credit Hour)			
Undergraduate	363	381	381
Graduate	490	515	515

Mandatory Student Fees:

Student Athletics Fee \$212 Student Centers Fee \$60 Student Centers Fee, DUC Renovation Bonds \$70

^{**}Mandatory student fees are not assessed to these students.

FY15 ESTIMATED COST OF ATTENDANCE


	Revised		
	FY2014	FY2015	% Change
Resident Tuition & Fees	\$8,722	\$9,140	4.8%
Housing*	4,056	4,180	3.1%
Meal Plans**	2,900	2,990	3.1%
Books	<u>1,000</u>	<u>1,000</u>	0.0%
Total	\$16,678	\$17,310	3.8%

Maximum tuition and fees parameter 8% over FY2014-16 biennium set by CPE. CPE approves tuition and fees.

^{*}Weighted average

^{**19} Meal Plan

BUDGET SUMMARY



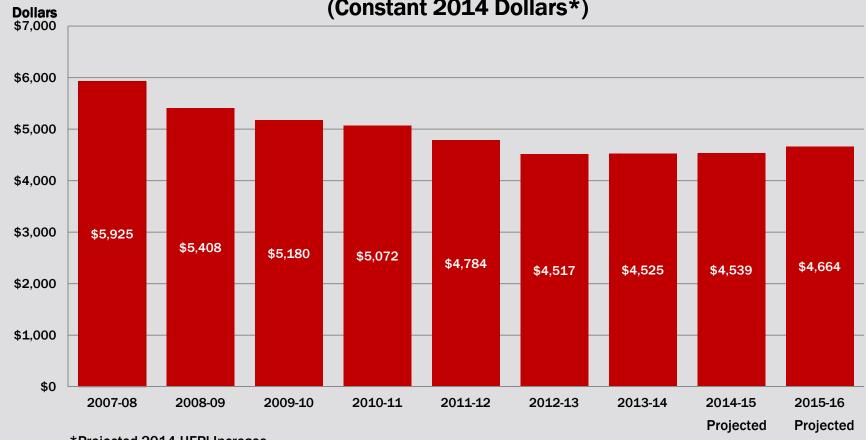
2014-15 OPERATING BUDGET

	2014-15 Budget	Dollar Incr/Decr	Percent Incr/Decr
Total Budget	\$392,297,000	\$(1,662,000)	(.4%)
Total E&G	368,508,000	147,000	0%
Unrestricted E&G	307,126,000	3,899,000	1.3%
Restricted E&G	61,382,000	(3,752,000)	(5.8%)
Total Auxiliary Enterprises	23,789,000	(1,809,000)	(7.1%)

CHANGE IN STATE APPROPRIATION 2014-2016

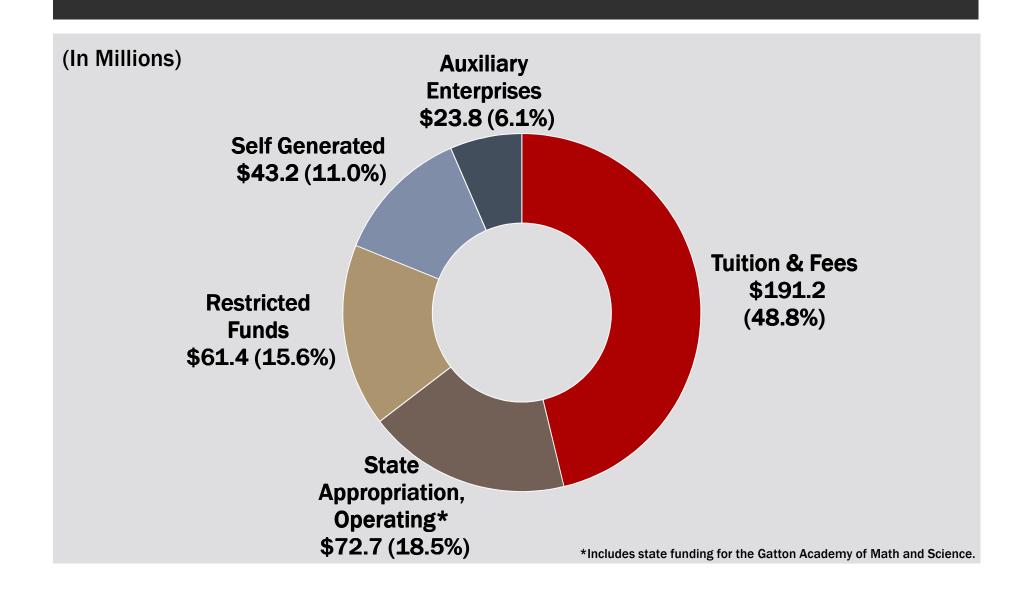
	2014-15	2015-16
Base Operating Funds		
KERS Employer Contribution	\$1,330,500	\$0
1.5% Reduction	(1,106,300)	0
Gatton Academy of Mathematics and Science	0	2,000,000
Total	\$224,200	\$2,000,000

Western Kentucky University Net General Fund Appropriations per FTE Student 2007-08 through Projected 2015-16 (Constant 2014 Dollars*)



*Projected 2014 HEPI Increase

PROJECTED REVENUE BY SOURCE



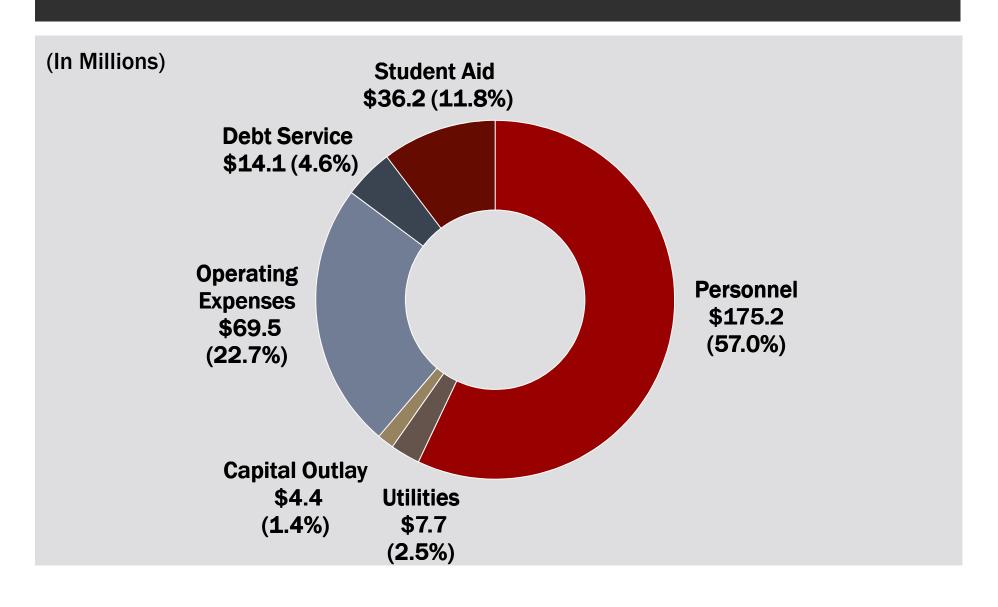
FROM EVERY REVENUE DOLLAR **RECEIVED**

- ■18¢ comes from ■48¢ comes from State Appropriations Tuition and Fees

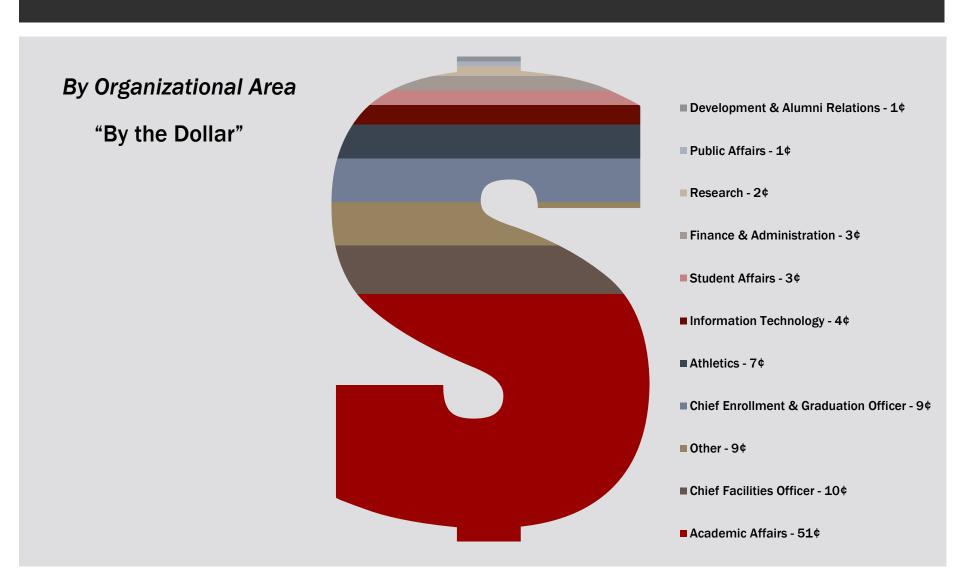





UNRESTRICTED E&G BUDGETED EXPENDITURES



UNRESTRICTED E&G BUDGETED EXPENDITURES



BUILDING THE BUDGET



FISCAL CHALLENGE

State Reduction 1.5%	\$1.1M
Tuition Shortfall ~ 2%	3.9M
Balance FY2015 Budget	3M
Total	\$5.3M
Less: Health Services Clinic Privatization/ Reorganization	(1 .3M)
Reductions by Divisions	(\$4.0M)

Summary of reductions by division - Page 5 of Executive Summary

FIXED COSTS AND RECURRING COMMITMENTS

\$11,195,600

- Cost of Living Adjustment 1% with \$500 Floor
- Academics
- Retirement System Rate Increase
- Student Financial Assistance
- Health Insurance Increase
- Contractual Obligations
- Police Radio System and CAD System
- Military Services Permanent Budget
- Quality Enhancement Program (QEP)
- International Students Support Services
- Other Operating Expenses

PROGRAM ALLOCATIONS

\$2,779,000

- Nursing Growth Including DNP
- Physical Therapy Doctoral Program
- DELO Programs
- Summer School
- International Students Support (tuition surcharge)
- Cohort Programs from DELO to Departments

CAPITAL BUDGET

- General Assembly authorized state bonds for the Renovate Science Campus Phase IV Project.
- WKU funds authorization received for capital projects subject to availability of funds.

<u>Capital Summary</u>		
State Bonds	\$48,000,000	
Agency Bonds		
DSU	50,000,000	
Int'l Center/Honors Coll.	22,000,000	
Restricted Funds	65,002,300	
Private/Federal Funds	<u>958,200</u>	
Total	\$185,960,500	

"An investment in knowledge pays the best interest."

Benjamin Franklin

