ANNUAL REPORT

TABLE OF CONTENTS

Mission, Definitions, Notes, Acknowledgments	4
Winter at a Glance	Ţ
Winter Highlights	6
Study Away/Study Abroad	7
Student Demographics	8
Enrollment Trends	Ç
Student Type Comparison	1(
Winter Data by College	12
Faculty Stipend Data	14
Winter Tuition Rates around Kentucky	16
Winter Marketing	17
Appendix	18

WKU®


WINTER TERM

2355 Nashville Road Knicely Conference Center 129 Bowling Green, KY 42101

(270) 745-2478 winter.term@wku.edu wku.edu/winter

A unit of WKU's Division of Extended Learning & Outreach (DELO)

ABOUT WKU WINTER TERM



NOTES

The data in this report was extracted January 19, 2018. This was the last day of Winter Term 2018. We used this date as it compares to the dates of previous Winter Terms. The actual census date for Winter Term was moved to the spring semester due to changes in financial aid regulations.

ACKNOWLEDGMENTS

Many thanks go to the Information Technology Division for supplying the data on enrollments and student counts for this report.

MISSION

The Office of Winter Term supports the overall mission of Western Kentucky University by providing opportunities that will benefit both students and faculty. We work to maintain optimal enrollment during Winter Term as we extend access to lifelong learners. We address students' emerging needs in order to enhance student success at Western Kentucky University.

DEFINITIONS

Sections: Courses may have multiple sections offered in the same term and each of the sections are counted.

Enrollment: Registration in course sections.

Head Count: Students registered for more than one course are counted only once during the term.

Course: Courses are different by subject and course number. For example, a single course could encompass 3 sections for ENG 200 taught by 3 instructors.

WKU Extended Learning & Outreach Dr. Beth Laves, Assoc. Vice President

Academic Outreach

Laura Ricke, Director

Office of Summer Sessions & Winter Term Alicia Spurlock, Business Analyst & Coordinator for Summer/Winter Sessions

WINTER AT A GLANCE



CALENDAR

October 9

Winter registration began

December 5

Tuition bills sent to students

January 2

Winter classes began

January 15

University closed (MLK day)

January 19

Winter final exams

January 22

Spring semester began

STUDENT COURSE LOAD

Winter Term course load is restricted to a maximum of four (4) semester hours.

TUITION AND FEE SCHEDULE

<u>Per Credit Hour</u>

Undergraduate	
Resident	\$425
Non-Resident	\$1,063
Online	\$510
TIP	\$562
Graduate	
Resident	\$589
Non-Resident	\$816
Online	\$707

WINTER HOUSING OPTIONS

- Bemis Lawrence
- Bates Runner
- Barnes Campbell
- Northeast

HOUSING COSTS

Double Room (living with a roommate): \$130 per week

Private Room:

\$195 per week

WINTER 2018 HIGHLIGHTS

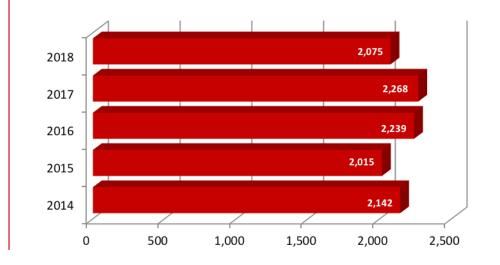


WKU experienced a decrease in first-time first-year students from 2012 to 2015. As these students matriculated, the number of upper classmen at WKU has decreased. WKU Winter Term experienced a 12% decrease in the number of Juniors and Seniors taking Winter Term classes. Overall, undergraduate student count was down 8.8% compared to 2017. There were 2,075 students that took Winter 2018 classes. This was an 8.5% decrease from Winter 2017. Course enrollment was 2,145, which was also down 8.8% from Winter 2017. The student credit hour production for 2018 was 6,198.00, a decrease from 2017 of 7.8%. Areas of growth for 2018 included travel courses, Sophomores (when the Fall 2016 FTFY increased), and graduate, non-degree seeking students.


CAMPUS PARTICIPATION

There were 241 sections of 194 courses offered at the Bowling Green, Glasgow, and Elizabethtown campuses, as well as online, through Study Abroad and Study Away. The number of students taking Winter Term has grown 30% since 2006 when Winter Term began. All colleges participated in Winter Term 2018 including 203 faculty.

STUDENT HEAD COUNT COMPARISON



STUDY ABROAD & STUDY AWAY



STUDY AWAY


Over 40 students participated in domestic travel courses during Winter Term. There were 14 students that traveled to Florida to study hospitality. Another 11 students traveled west to Nevada and Arizona to study immersion floodplain management. Finally, for the first time, domestic and international travel was combined for 16 students studying theatre. This group traveled to London and New York City during Winter Term.

STUDY ABROAD

There were 159 students that studied abroad during Winter Term 2018. The study abroad participation increased 31% over Winter Term 2017.

- 119 through WKU Faculty-led programs
- 27 through CCSA
- 4 through KIIS
- 9 through other providers

Locations included: Argentina, Australia, Costa Rica, France, Greece, Italy, Kenya, Mexico, New Zealand, South Africa, and United Kingdom.







STUDENT DEMOGRAPHIC PROFILE

200

400

600

800

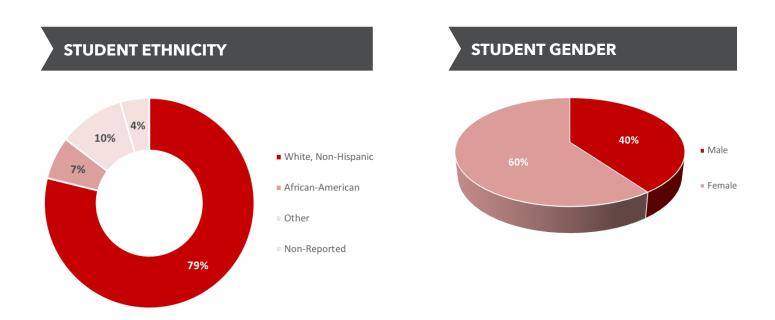
1,000

1,200

1,400

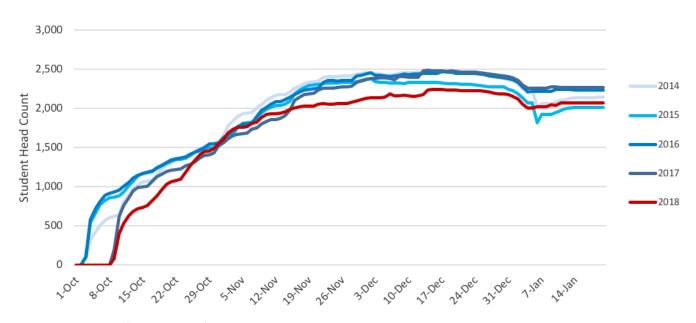
1,600

24 and below 25-30 31-49 41-50 51-64 65 and up



ENROLLMENT TRENDS

WINTER TERM STUDENT HEAD COUNT TREND



Winter Term registration began on October 9, 2017.

ENROLLMENT TRENDS FROM 2014 TO 2018

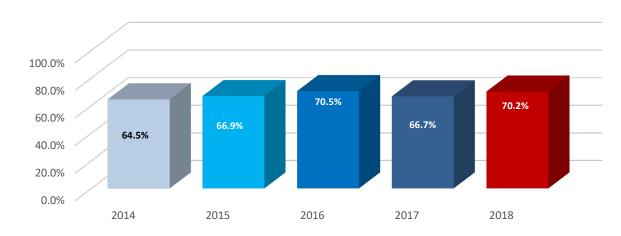
		2014			2015		2016		2017			2018			
	UG	GR	Total	UG	GR	Total	UG	GR	Total	UG	GR	Total	UG	GR	Total
BG Campus	377	72	449	335	95	430	304	34	338	347	54	401	216	26	242
Reg Campus	5	0	5	8	0	8	4	0	4	8	0	8	21	0	21
Evening	20	0	20	3	0	3	15	6	21	0	9	9	0	9	9
Weekend	0	19	19	6	29	35	0	27	27	0	20	20	0	0	0
Spec Loc	12	40	52	0	0	0	89	27	116	0	0	0	0	56	56
Study Abroad	172	16	188	136	18	154	105	7	112	238	10	248	280	8	288
Study Away	63	0	63	55	12	67	63	3	66	85	12	97	23	0	23
Web	1,187	260	1,447	1,096	313	1,409	1,265	371	1,636	1,212	356	1,568	1,179	327	1,506
Totals	1,836	407	2,243	1,639	467	2,106	1,845	475	2,320	1,890	461	2,351	1,719	426	2,145

^{*}Data collected 1/24/14, 1/23/15, 1/22/16, 1/20/17, and 1/19/18. The data comes from Infoview Report: CRS SEC ENROLL by College.

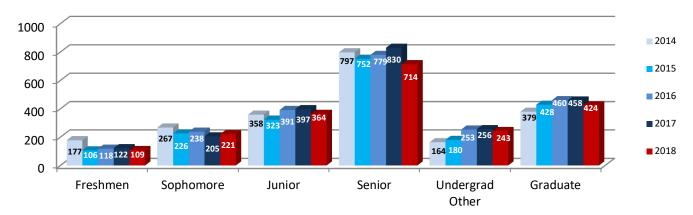
STUDENT TYPE COMPARISON

Online course enrollment represented over 70% of the overall winter term course enrollment in 2018. Enrollment in online and travel courses have steadily increased over the years. The enrollment of students on the Bowling Green campuses during Winter Term was just over 14% of total enrollment (this includes South Campus, evening, and special location courses that occurred at the Knicely Conference Center).

ONLINE AS A % OF TOTAL ENROLLMENT



WINTER STUDENT TYPES




Data collected from Infoview Report: CPE Enrollment Summary on 1/24/14, 1/23/15, 1/22/16, 1/20/17, and 1/19/18. "Undergrad Other" encompasses post-baccalaureate, non-degree seeking, high school, and Gatton Academy students.

STUDENT TYPE COMPARISON FROM 2014 TO 2018

		1		1					
	2014		2015		2016		2017		2018
FR-Freshmen	177	-40.1%	106	11.3%	118	3.4%	122	-10.7%	109
SO-Sophomore	267	-15.4%	226	5.3%	238	-13.9%	205	7.8%	221
JR-Junior	358	-9.8%	323	21.1%	391	1.5%	397	-8.3%	364
SR-Senior	797	-5.6%	752	3.6%	779	6.5%	830	-14.0%	714
P1-Post Baccalaureate Degree Seeking	26	30.8%	34	-26.5%	25	-20.0%	20	80.0%	36
P2/3-Post Baccalaureate Certificate	4	-100.0%	O	N/A	3	0.0%	3	-100.0%	0
UN-Undergrad Non Degree Seeking	68	5.9%	72	131.9%	167	-1.8%	164	-4.9%	156
AJ-Academy Juniors	44	-43.2%	25	64.0%	41	29.3%	53	-24.5%	40
AS-Academy Seniors	22	122.7%	49	-65.3%	17	-5.9%	16	-31.3%	11
Total UG	1,763	-10.0%	1,587	12.1%	1,779	1.7%	1,810	-8.8%	1,651
MA-Master's Degree	224	31.7%	295	14.2%	337	8.0%	364	-13.5%	315
GS-Specialist Student	8	0.0%	8	-25.0%	6	66.7%	10	10.0%	11
GN-Grad Non Degree Seeking	78	9.0%	85	-1.2%	84	-28.6%	60	31.7%	79
R1-Rank I Student	3	166.7%	8	12.5%	9	0.0%	9	-11.1%	8
DR-Doctoral Student	66	-51.5%	32	-25.0%	24	-37.5%	15	-26.7%	11
Total GR	379	12.9%	428	7.5%	460	-0.4%	458	-7.4%	424
WKU Total Student Headcount	2,142	-5.9%	2,015	11.1%	2,239	1.3%	2,268	-8.5%	2,075

Student Frequencies	2014	2015	2016	2017	2018
Students who took 1 course:	96.29%	95.24%	95.44%	97.28%	95.94%
Students who took 2 courses:	3.33%	4.02%	4.52%	2.72%	3.96%
Students who took 3 courses:	0.39%	0.74%	0.04%	0.00%	0.10%
Overall Average Course/Student	1.05	1.05	1.04	1.04	1.03



DATA BREAKDOWN BY COLLEGE

Course Enrollment									
College	2016		2017		2018				
PCAL	606	-4.1%	581	-30.6%	403				
GFCB	311	12.5%	350	-5.4%	331				
CEBS	290	-13.1%	252	-21.0%	199				
CHHS	599	7.0%	641	5.0%	673				
UC	47	46.8%	69	-27.5%	50				
OCSE	467	-1.9%	458	6.8%	489				
Total	2,320	1.3%	2,351	-8.8%	2,145				

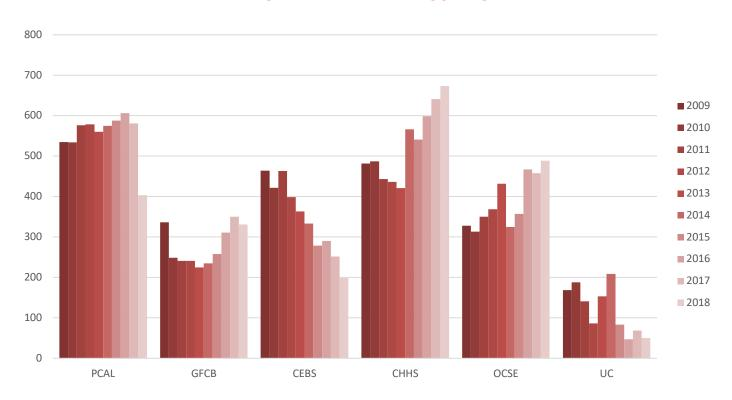
Sections with Enrollment									
College	2016		2017		2018				
PCAL	73	-6.8%	68	-23.5%	52				
GFCB	20	40.0%	28	-17.9%	23				
CEBS	39	-17.9%	32	3.1%	33				
CHHS	60	16.7%	70	-12.9%	61				
UC	6	33.3%	8	12.5%	9				
OCSE	46	-2.2%	45	8.9%	49				
Total	244	2.9%	251	-9.6%	227				

Open Sections								
College	2016		2017		2018			
PCAL	98	-24.5%	74	-17.6%	61			
GFCB	24	20.8%	29	-17.2%	24			
CEBS	39	-17.9%	32	3.1%	33			
CHHS	66	10.6%	73	-15.1%	62			
UC	9	-11.1%	8	25.0%	10			
OCSE	49	-8.2%	45	13.3%	51			
Total	285	-8.4%	261	-7.7%	241			

Credit Hours by College								
College	2016		2017		2018			
PCAL	1,818.00	-4.1%	1,743.00	-30.8%	1,207.00			
GFCB	933.00	12.5%	1,050.00	-5.4%	993.00			
CEBS	836.00	-12.4%	732.00	-20.6%	581.00			
CHHS	1,704.00	2.6%	1,748.50	9.4%	1,913.00			
UC	158.00	39.9%	221.00	-30.3%	154.00			
OCSE	1,266.00	-3.0%	1,228.00	9.9%	1,350.00			
Total	6,715.00	0.1%	6,722.50	-7.8%	6,198.00			

Data collected 1/22/16, 1/20/17, and 1/19/18 from Infoview Report: CRS SEC ENROLL by College Open Sections may have zero enrollment. This data includes all campuses, study abroad, and cohort courses.

ENROLLMENT TREND BY COLLEGE



FACULTY STIPEND DATA BY COLLEGE



Full-time faculty stipend rates remained the same as 2017 rates. The supplemental pay rate for a full-time faculty member was \$1,600 per credit hour or \$4,800 for a three credit-hour class.

Part-time faculty rates, which increased in 2011, remained the same in 2018. The amount for a three-credit hour class in Winter Term for a part-time faculty member is as follows:

• **Level 1:** \$1,692

• Level 2: \$1,840

• **Level 3:** \$2,136

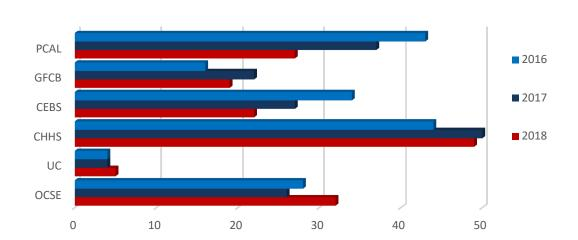
• Level 4: \$2,280

For Winter 2018, there were 36 stipends adjusted down due to low enrollment. The high enrollment incentive changed in 2017. Additional stipends were awarded to:

- Courses with 20 24 students, an additional \$100 per credit hour
- Courses with 25 29 students, an additional \$200 per credit hour
- Courses with 30 or more students, an additional \$300 per credit hour

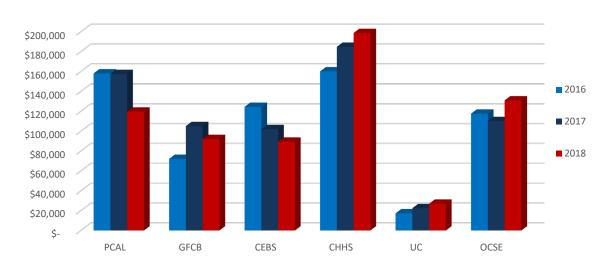
There were 18 instructors that received the additional compensation for a highly enrolled class.

NUMBER OF STIPENDS



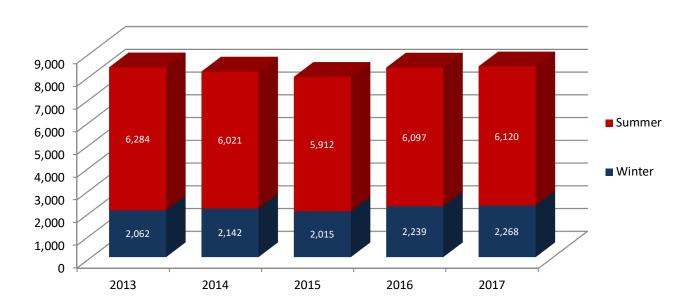
Stipend data generated 1/19/18 and includes information from Regional campuses and Cohort programs. Fringe benefits are NOT included in these amounts.

INSTRUCTIONAL AMOUNTS BY COLLEGE




Stipend data generated 1/19/18 and includes information from Regional campuses and Cohort programs. Fringe benefits are NOT included in these amounts.

STUDENTS ENROLLED IN SUMMER & WINTER COURSES



Many students are taking both summer and winter courses in order to graduate sooner. In fact, 45% of the Winter 2017 students enrolled in a class in summer 2017.

WINTER TUITION RATES **AROUND KY**



WKU Winter Term (January 2 - January 19)

UG Resident	\$425
UG Non-Resident	\$1,063
UG Online	\$510
GR Resident	\$589
GR Non-Resident	\$873
GR Online	\$707

Murray State (December 11 - January 3)

UG Resident \$347.50 **UG Non-Resident** \$947 **UG** Online \$367.50 **GR** Resident \$528 **GR Non-Resident** \$1,489.50 GR Online \$672

UK Winter Intersession (December 18 – January 9) EKU (December 18 - January 12)

UG Resident (Lower Division)	\$477	UG Resident	\$375
UG Resident (Upper Division)	\$490	UG Non-Resident	\$782.25
UG Non-Res (Lower Division)	\$1,145	UG Online	\$409
UG Non-Res (Upper Division)	\$1,161	GR Resident	\$550
GR Resident	\$674	GR Non-Resident	\$825
GR Non-Resident	\$1,644	GR Online	\$535

NKU Winter Term (December 18 – January 5) Morehead State (December 11 – January 8)

UG Resident	\$390	UG Resident	\$374
UG Non-Resident	\$780	UG Non-Resident	\$561
UG Online	\$425	UG Online	\$374
GR Resident	\$584	GR Resident	\$579
GR Non-Resident	\$898	GR Non-Resident	\$579
GR Online	\$624	GR Online	\$579

WINTER 2018 MARKETING



TACTICS INCLUDED:

Booth at New Faculty Orientation

Brochures in Learning Centers around campus

Winter ads on campus digital screens

Ads in College Heights Herald and online

Banners around campus

Registration Rallies around campus



APPENDIX

- Winter Term Weekly Progress Report
- Special Instructional Assignment Form
- Correction Form

Winter 2018 Weekly Report Winter Term Enrollment, Head Count, and Credit Hour Summary

1/19/2018

College	Course En	Course Enrollments		Credit Hours		Difference
	2017	2018	Difference	2017	2018	Dillefence
Potter College	581	403	-30.6%	1,743.00	1,207.00	-30.8%
College of Business	350	331	-5.4%	1,050.00	993.00	-5.4%
College of Education	252	199	-21.0%	732.00	581.00	-20.6%
College of Health & Human Services	641	673	5.0%	1,748.50	1,913.00	9.4%
University College	69	50	-27.5%	221.00	154.00	-30.3%
Ogden College	458	489	6.8%	1,228.00	1,350.00	9.9%
Totals	2,351	2,145	-8.8%	6,722.50	6,198.00	-7.80%

Student Profile Information	Course Enrollments		Difference		Hours	Difference
	2017	2018	Difference	2017	2018	Dilicitation
Online	1,598	1,519	-4.9%	4,524.00	4,390.00	-3.0%
Study Abroad	259	288	11.2%	777.00	864.00	11.2%

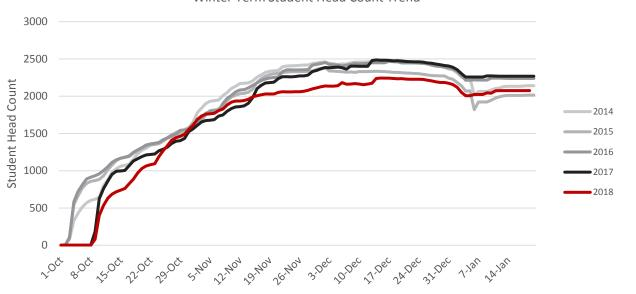
	Head Count by Student Type	2017	2018	Diffe	rence
	FRESHMEN	122	109	-13	-10.7%
	SOPHOMORES	205	221	16	7.8%
	JUNIORS	397	364	-33	-8.3%
	SENIORS	830	714	-116	-14.0%
UG	P1-POST BACCALAUREATE DEGREE SEEKING	20	36	16	80.0%
UG	P2-3	3	0	-3	-100.0%
	UN-UNDERGRADUATE NON DEGREE SEEKING	164	156	-8	-4.9%
	AJ-ACADEMY JUNIORS	53	40	-13	-24.5%
	AS-ACADEMY SENIORS	16	11	-5	-31.3%
	UG Total	1,810	1,651	-159	-8.8%
	MASTERS DEGREE	364	315	-49	-13.5%
	GS-SPECIALIST STUDENT	10	11	1	N/A
GR	GN - GRADUATE NON DEGREE SEEKING	60	79	19	31.7%
GK	RANK 1	9	8	-1	-11.1%
	DOCTORAL STUDENT	15	11	-4	-26.7%
	GR Total	458	424	-34	-7.4%
	Total Head Count	2,268	2,075	-193	-8.51%

*These Student Type numbers are head count numbers, not course enrollments.

# Sections Offered by College	2017	2018	Difference		
Potter College	74	61	-13	-17.6%	
College of Business	29	24	-5	-17.2%	
College of Education	32	33	1	3.1%	
College of Health & Human Services	73	62	-11	-15.1%	
University College	8	10	2	25.0%	
Ogden College	45	51	6	13.3%	
Total Sections	261	241	-20	-7.7%	

^{**}Dates for data are 1/20/17 and 1/19/18.

Winter Term Student Head Count Trend



Winter Term DELO

Term:		Form Insta	nce:			P	Prepared by (WKUID)		
Pay I D	Amount	Index	Account	Campu	s Location	Name:			
						Phone:			
OTE: This is aching in see reported of	form is to be compummer. Do NOT on each individual each individual for	Terrolleted for all F complete this I form. Only (T Faculty Institution	structional As a stipend is	being paid fo	Vice-Proonal Assign nd for FT Farthe assign	ments ments Instruction	ONE Banner In	ents for FT facu
			E	Emplovee	Information	on			
VKU I D		Emplo	yee Name						
		,510				1.	1		
lome Addre	ess		City			S	tate Zip	Code	
Home Phone	e		Backgroun	d Check Co	mpleted?			KTRS Retir	ee?
			<u> </u>						
				Course I	nformatior	1			
	مناس م	انىر دىرسىس م	I 4la a a a	listed below	, h a tau aht?			▼	
	On which	h campus wi l 	ine courses		be laught?				
	Whic	h Term?		▼ Part of 1	Term			▼	
	NOTE : If cou	ırses listed b	elow are wel	b-based or I\	/S, select the	location fro	m which the	course is	
CRN	Course Subje Number& Section	ct, Pre Tau		Iculated orkLoad	Credit Hours	Part of Term	Web Class?	Level, Salary or Emeritus	Projected Stipend*
	Number& Section	Pre			Hours	Term		Salary or Emeritus ▼	Stipend*
	Number& Section	Pre				Term		Salary or Emeritus	Stipend*
	Number& Section Course Title: Department:	Tau	ght Wo	orkLoad	Hours Cohort or E	Term Oual Credit:		Salary or Emeritus ▼	Stipend*
	Number& Section	Tau	ght Wo	orkLoad	Hours Cohort or E	Term Oual Credit:		Salary or Emeritus ▼	Stipend*
	Number& Section Course Title: Department: I certify that th	Tau	ght Wo	orkLoad	Hours Cohort or E	Term Oual Credit:		Salary or Emeritus ▼ Campus	Stipend*
	Number& Section Course Title: Department: I certify that th Course Title:	Tau	ght Wo	orkLoad	Hours Cohort or E	Term Oual Credit:		Salary or Emeritus ▼	Stipend*
	Number& Section Course Title: Department: I certify that th Course Title: Department:	is employee	has the cred	entials need	Cohort or E	Term Dual Credit: is course. Dual Credit:		Salary or Emeritus ▼ Campus	Stipend*
	Number& Section Course Title: Department: I certify that th Course Title:	is employee	has the cred	entials need	Cohort or E	Term Dual Credit: is course. Dual Credit:		Salary or Emeritus ▼ Campus	Stipend*
	Number& Section Course Title: Department: I certify that th Course Title: Department: I certify that th	is employee	has the cred	entials need	Hours Cohort or E ed to teach the Cohort or E ed to teach the Cohort or E	Term Oual Credit: is course. Oual Credit: is course.		Salary or Emeritus Campus:	Stipend*
	Number& Section Course Title: Department: I certify that th Course Title: Department: I certify that th	is employee	has the cred	entials need	Cohort or E	Term Oual Credit: is course. Oual Credit: is course.		Salary or Emeritus ▼ Campus	Stipend*
	Number& Section Course Title: Department: I certify that th Course Title: Department: Course Title: Department: Department: Department:	is employee	has the crede	entials need	Hours Cohort or E ed to teach the Cohort or E Cohort or E	Term Dual Credit: Dual Credit: Dual Credit: Dual Credit:		Salary or Emeritus Campus:	Stipend*
	Number& Section Course Title: Department: I certify that th Course Title: Department: I certify that th	is employee	has the crede	entials need	Hours Cohort or E ed to teach the Cohort or E Cohort or E	Term Dual Credit: Dual Credit: Dual Credit: Dual Credit:		Salary or Emeritus Campus:	Stipend*
	Number& Section Course Title: Department: I certify that th Course Title: Department: Course Title: Department: Department: Department:	is employee	has the crede	entials need	Hours Cohort or E ed to teach the Cohort or E Cohort or E	Term Dual Credit: Dual Credit: Dual Credit: Dual Credit: Dual Credit:		Salary or Emeritus Campus:	Stipend*

Department:	
I certify that this employee has the credentials needed to teach this course.	
Banner Index from which the courses listed will be paid:	Adjustment to the amount paid:
Explanation: Make general comments in the space below and/or provide an explanation for an above:	ny amount listed in the "Adjustment" field
	//
Total amount paid for this Special Ir	nstructional Assignment:
INSTRUCTORS: This is to certify my agreement to teach the classes(es) indicated above according Western Kentucky University. I understand that the class(es) may be held, at the University's discampus and/or Regional Campus sites or other designated locations.	•
*I agree to teach this course with the understanding that my stipend will be set according to the determined by my college. If more students enroll by the last add date, I understand that my stipenroll by the last add date than the required minimum set by my college, I understand my stiper	pend may be increased. If fewer students
DEPARTMENT HEADS: PLEASE READ and CERTIFY: I certify that the above named individua	al is fully qualified to teach the course(s)
assigned. Enrollment must be at least for the course to be offered.	

Get Data

Terms of Employment

- 1. The instructor agrees to abide by the rules and policies of the academic unit and the University set forth in official publications or announced by the Dean's office or the Provost and Vice President for Academic Affairs.
- 2. The instructor affirms that he/she is fully qualified and prepared to teach the courses assigned and that all representations in his/her vita, resume, or credentials are accurate. Normally, University full-time staff members are permitted to teach only one 3 credit hour class per term, Instructors who are retirees from Kentucky Teachers Retirement System (KTRS) shall not be employed to teach more than 12 semester hours per fiscal year (July 1 – June 30). Questions about the 12 hour teaching limit for KTRS retirees should be directed to the retirement section in the Department of Human Resources.
- 3. The instructor agrees to meet each scheduled class at the time and place assigned by the Dean or Department Head and to administer the final course examinations and any required course evaluations as scheduled. In the event of an unavoidable absence, the instructor will notify the Department Head in time to arrange a substitute or to cancel the class. The instructor agrees to make arrangements with students so that work missed due to class cancellations may be made up.
- 4. For Part-Time Faculty: The instructor agrees to meet, as needed, before classes begin with the Department for orientation (including discussion of guidelines and syllabus preparation, selection and use of textbooks and materials, examination schedules, and specific requirements). Instructors shall not be employed to teach more than 12 semester hours at the undergraduate level or 6 hours at the graduate level (with the exception of KTRS retirees).
- 5. Students are to be provided a complete copy of the class syllabus, course requirements and basis for grading during the first week of classes, and to be given written notice of all subsequent changes in the syllabus, course requirements, and basis for grading. The instructor also agrees to post the syllabus on TopNet. The University reserves the right to terminate part or all of the agreement (i.e., one or more courses) at any time with prorated payment for classes already met by the instructor. Reasons for termination of this contract include, but are not limited to: insufficient enrollment, failure to adhere to academic unit and University policies, or unsatisfactory performance. An instructor may appeal employment termination or take grievances regarding unfair conditions to the Department Head for review. Such appeals or grievances are subject to final review by the Dean of the academic unit or his/her designee. In non-departmentalized colleges, the initial review shall be by the Dean with final review by the Provost and Vice President for Academic Affairs. This contract confers no credit toward tenure or any right of re-employment. This contract represents the entire agreement between the parties regarding this teaching assignment and supersedes all other understandings, written, or oral.

I understand that by addressing this eSignature form to another party affiliated with WKU and clicking the Send button, I am providing my electronic signature to this document.

Enrollment Based Stipend Schedule

For courses with high enrollment (based on the second day of class), an additional stipend will be paid to the instructor.

Courses with 20 to 24 students, an additional \$100 per credit hour.

8/22/2017

- Courses with 25 to 29 students, an additional \$200 per credit hour.
- Courses with 30 or more students, an additional \$300 per credit hour.

1/3

Term: Part of Teri		m:		Prepared by (WKUID)			
Pay I D	Amount	Index	Account	Campus Location	Name:		
	+				Phone:	Date:	
				1			
L I	WK					f the Provost and t for Academic Affairs	
	(Use this form		CO	ent for Special Instruct RRECTION FO ke any changes to stipe	RM		
			Er	nployee Information	on		
WKUID		Emplo	oyee Name	· •			
lome Addres	SS		City		State	Zip Code	
lome Phone			Email Ad	dress			
			(Course Information	۱		
Which Term?		▼		Part of Term:			▼
ocation:			▼	Banner Index:			
CRN:				Calculated Workloa	ad:		
Credit Hours: n the space l		explanation of	of the correct	on that needs to be ma	de:		
•	· •	•					
				Get Data			
1 4 4	/// - O!	1					
VV	KU eSig	nature	e Form	S			
Main	Saved Forms S	ent Forms S	Sent Forms A		Received Forms	Archive Email List Lo	g Off
Send	l to email address	NOTE: Em	ail addresse	▼ And s must include @wku.	edu or @topper.w	ku.edu at the end.	
Com	ment						
<u> </u>				Send Save			





(270) 745-2478 | wku.edu/winter | winter.term@wku.edu

© 2018 Western Kentucky University. Printing paid from state funds, KRS 57.375

WKU is a regionally accredited university. Western Kentucky University is an equal opportunity institution of higher education and upon request provides reasonable accommodations to individuals with disabilities. www.wku.edu/eoo