

### ANNUAL REPORT wku.edu/winter



#### WINTER TERM

2355 Nashville Road Knicely Conference Center 129 Bowling Green, KY 42101

(270) 745-2478 winter.term@wku.edu wku.edu/winter

A unit of WKU's Division of Extended Learning & Outreach (DELO)

## TABLE \* \* OF CONTENTS

Mission, Definitions, Notes, Acknowledgments	4
Winter at a Glance	5
Winter Highlights	6
Student Demographics	7
Enrollment Trends	8
Student Type Comparison	10
Winter Data by College	12
Faculty Stipend Data	14
Winter Tuition Rates Around Kentucky	16
Winter Marketing	17
Appendix	18

## **ABOUT \* \*** WKU WINTER TERM

#### **MISSION**

The Office of Winter Term supports the overall mission of Western Kentucky University by providing opportunities that will benefit both students and faculty. We work to maintain optimal enrollment during Winter Term as we extend access to lifelong learners. We address students' emerging needs in order to enhance student success at Western Kentucky University.

#### DEFINITIONS

**Sections**: courses may have multiple sections offered in the same term and each of the sections are counted

**Enrollment**: registration in course sections

Head count: students registered for more than one course are counted only once during the term

**Course**: courses are different by subject and course number. For example, a single course could encompass 3 sections for ENG 200 taught by 3 instructors

#### NOTES

The data in this report was extracted January 24, 2020. This was the last day of Winter Term 2020. We used this date as it compares to the dates of previous Winter Term. The actual census date for Winter Term was moved to the spring semester due to changes in financial aid regulations.

#### **ACKNOWLEDGMENTS**

Many thanks go to the **Information Technology Division** for supplying the data on enrollments and student counts for this report.

**WKU Division of Extended Learning & Outreach** Dr. Beth Laves, *Assoc. Vice President* 

Academic Outreach Laura Ricke, Director

**Office of Summer Sessions & Winter Term** Alicia Spurlock, *Business Analyst & Coordinator for Summer/Winter Sessions* 

### WINTER \* \* At a glance

#### CALENDAR

**October 14** Winter registration began

**December 5** Tuition bills sent to students

**January 6** Winter classes began

**January 20** University closed (MLK day)

January 24 Winter final exams

**January 27** Spring semester began

#### **TUITION AND FEE SCHEDULE**

	<u>Per Credit Hour</u>
UNDERGRADUATE	
Resident	\$450
Non-Resident	\$1,104
Online	\$540
TIP	\$579
GRADUATE	
Resident	\$607
Non-Resident (Domestic)	\$917
Non-Resident (International)	\$953
Online	\$707

#### WINTER HOUSING OPTIONS

- Douglas Keen
- Hilltopper
- Northeast

#### **HOUSING COSTS**

*Double Room (living with a roommate):* \$140 per week (\$175/week for Hilltopper)

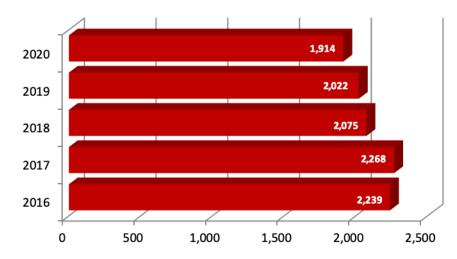
*Private Room:* \$210 per week

#### STUDENT COURSE LOAD

Winter Term course load is restricted to a maximum of four (4) semester hours.

## WINTER \* \* 2020 HIGHLIGHTS

#### **STUDENT HEAD COUNT COMPARISON**



WKU experienced another decrease in firsttime first-year students once again in Fall 2019. The number of Freshmen participating in WKU Winter Term declined 28% from 2019.

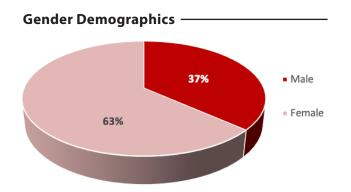
WKU experienced another decrease in first-time first-year students once again in Fall 2019. The number of Freshmen participating in WKU Winter Term declined 28% from 2019. Overall, undergraduate student count was down 5.2% compared to 2019. There were 1,914 students that took Winter 2020 classes. This was a 5.3% decrease from Winter 2019. Course enrollment was 1,938, which was also down 6.6% from Winter 2019. The student credit hour production for 2020 was 5,618.00, a decrease from 2019 of 6.8%. Areas of growth for 2020 included seniors and doctoral students.

#### **CAMPUS PARTICIPATION**

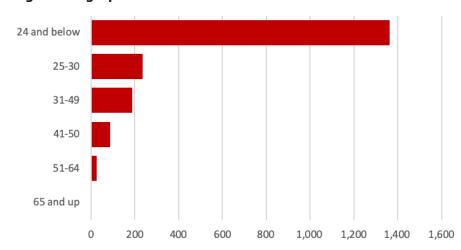
There were 244 sections offered at the Bowling Green, Glasgow, and Elizabethtown campuses, as well as online, through Study Abroad, and Study Away. All colleges participated in Winter Term 2020 including 179 faculty.



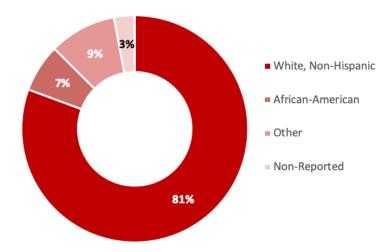
### **STUDENT \* \*** DEMOGRAPHIC PROFILE



Age Demographics ·

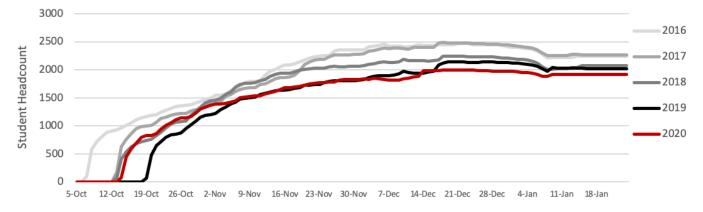


#### **Ethnicity Demographics**



### ENROLLMENT \* \* TRENDS

#### Winter Term Student Head Count Trend



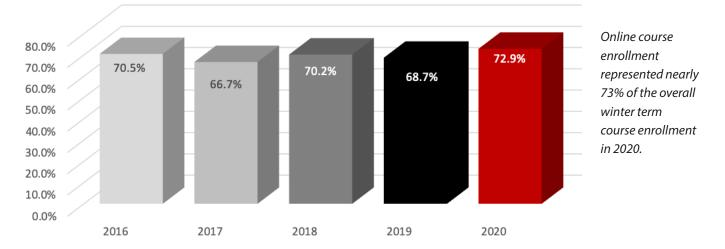
Winter Term registration began on October 14, 2019.

		2016			2017			2018			2019			2020	
	UG	GR	Total												
Reg Campus	4	0	4	8	0	8	21	0	21	60	0	60	46	0	46
Evening	15	6	21	0	9	9	0	9	9	0	0	0	21	12	33
Weekend	0	27	27	0	20	20	0	0	0	0	0	0	0	11	11
Spec Loc	89	27	116	0	0	0	0	56	56	0	48	48	0	20	20
Study Abroad	105	7	112	238	10	248	280	8	288	215	5	220	212	4	216
Study Away	63	3	66	85	12	97	23	0	23	88	7	95	36	2	38
Web	1,265	371	1,636	1,212	356	1,568	1,179	327	1,506	1,069	358	1,427	1,061	352	1,413
Totals	1,541	441	1,982	1,543	407	1,950	1,503	400	1,903	1,432	418	1,850	1,376	401	1,777

#### **Alternate Delivery Methods**

\*Data collected 1/22/16, 1/20/17, 1/19/18, 1/18/19, and 1/24/20. The data come from Infoview Report: CRS SEC ENROLL by College

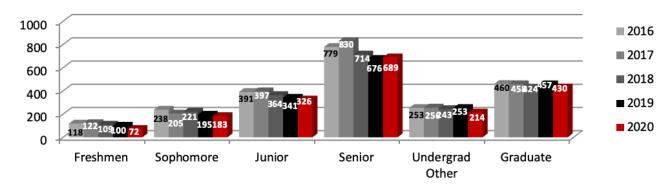




#### Online as a % of Total Enrollment



### **STUDENT \* \*** TYPE COMPARISON



Winter Student Types

Data collected from Infoview Report: CPE Enrollment Summary on 1/22/16, 1/20/17, 1/19/18, 1/18/19, and 1/24/20. Undergrad other encompasses post-baccalaureate, non-degree seeking, high school, and Gatton Academy students.



	2016		2017		2018		2019		2020
FR-Freshmen	118	3.4%	122	-10.7%	109	-8.3%	100	-28.0%	72
SO-Sophomore	238	-13.9%	205	7.8%	221	-11.8%	195	-6.2%	183
JR-Junior	391	1.5%	397	-8.3%	364	-6.3%	341	-4.4%	326
SR-Senior	779	6.5%	830	-14.0%	714	-5.3%	676	1.9%	689
P1-Post Baccalaureate Degree Seeking	25	-20.0%	20	80.0%	36	-30.6%	25	-32.0%	17
P2/3-Post Baccalaureate Certificate	3	0.0%	3	-100.0%	0	N/A	1	-100.0%	0
UN-Undergrad Non-Degree Seeking	167	-1.8%	164	-4.9%	156	19.2%	186	-14.0%	160
AJ-Academy Juniors	41	29.3%	53	-24.5%	40	-7.5%	37	-10.8%	33
AS-Academy Seniors	17	-5.9%	16	-31.3%	11	-63.6%	4	0.0%	4
TOTAL UG	1,779	1.7%	1,810	-8.8%	1,651	-5.2%	1,565	-5.2%	1,484
MA-Master's Degree	337	8.0%	364	-13.5%	315	14.6%	361	-1.1%	357
GS-Specialist Student	6	66.7%	10	10.0%	11	-27.3%	8	12.5%	9
GN-Grad Non Degree Seeking	84	-28.6%	60	31.7%	79	-15.2%	67	-37.3%	42
R1-Rank I Student	9	0.0%	9	-11.1%	8	37.5%	11	-63.6%	4
DR-Doctoral Student	24	-37.5%	15	-26.7%	11	-9.1%	10	80.0%	18
TOTAL GR	460	-0.4%	458	-7.4%	424	7.8%	457	-5.9%	430
WKU TOTAL STUDENT HEADCOUNT	2,239	1.3%	2,268	-8.5%	2,075	-2.6%	2,022	-5.3%	1,914

Student Frequencies	2016	2017	2018	2019	2020
Students who took 1 course:	95.44%	97.28%	95.94%	96.49%	97.18%
Students who took 2 courses:	4.52%	2.72%	3.96%	3.51%	2.82%
Students who took 3 courses:	0.04%	0.00%	0.10%	0.00%	0.00%
Overall Average Course/Student	1.04	1.04	1.03	1.03	1.01



## WINTER \* \* DATA BY COLLEGE

COURSE ENROLLMENT						
College	2018		2019		2020	
PCAL	403	31.3%	529	-8.9%	482	
GFCB	331	-23.3%	254	-11.0%	226	
CEBS	199	50.3%	299	6.7%	319	
СННЅ	673	-16.3%	563	-1.2%	556	
UC	50	N/A	0	N/A	0	
OCSE	489	-11.9%	431	-17.6%	355	
Total	2,145	-3.2%	2,076	-6.6%	1,938	

OPEN SECTIONS						
College	2018		2019		2020	
PCAL	61	11.5%	68	11.8%	76	
GFCB	24	-8.3%	22	-13.6%	19	
CEBS	33	24.2%	41	0.0%	41	
сннѕ	62	-6.5%	58	8.6%	63	
UC	10	N/A	0	N/A	0	
OCSE	51	13.7%	58	-22.4%	45	
Total	241	2.5%	247	-1.2%	244	

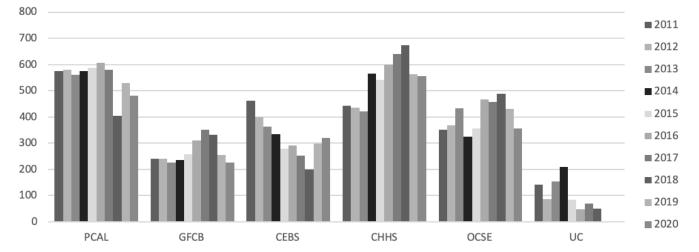
	SECTIONS WITH ENROLLMENT						
College	2018		2019		2020		
PCAL	52	26.9%	66	4.5%	69		
GFCB	23	-4.3%	22	-13.6%	19		
CEBS	33	24.2%	41	0.0%	41		
СННЅ	61	-11.5%	54	3.7%	56		
UC	9	N/A	0	N/A	0		
OCSE	49	16.3%	57	-21.1%	45		
Total	227	5.7%	240	-4.2%	230		

CREDIT HOURS BY COLLEGE						
College	2018		2019		2020	
PCAL	1,207.00	30.8%	1,579.00	-8.5%	1,444.00	
GFCB	993.00	-23.3%	762.00	-11.0%	678.00	
CEBS	581.00	41.0%	819.00	4.9%	859.00	
СННЅ	1,913.00	-13.8%	1,649.00	0.1%	1,651.00	
UC	154.00	N/A	0.00	N/A	0.00	
OCSE	1,350.00	-9.6%	1,221.00	-19.2%	986.00	
Total	6,198.00	-2.7%	6,030.00	-6.8%	5,618.00	

Data collected 1/19/18, 1/18/19, and 1/24/20 from Infoview Report: CRS SEC ENROLL by College

Open Sections may have zero enrollment. This data includes all campuses, study abroad, and cohort courses.





#### 10 Year Enrollment Trend by College



## FACULTY \* \* STIPEND DATA

Full-time faculty instructional pay rates remained the same in 2020. The supplemental pay rate for a full-time faculty member was \$1,600 per credit hour or \$4,800 for a three credit-hour class.

Part-time faculty rates, which increased in 2011, also remained the same in 2020. The amount for a threecredit hour class in Winter Term for a part-time faculty member is as follows:

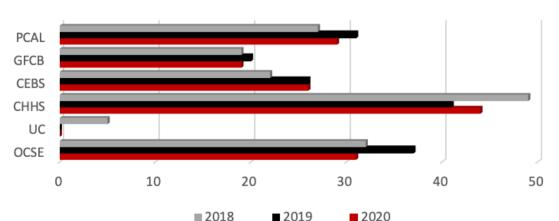
Level 1	\$1,692	Level 3	\$2,136
Level 2	\$1,840	Level 4	\$2,280

For Winter 2020, there were 43 stipends adjusted down due to low enrollment. The high enrollment incentive changed in 2017. Additional stipends were awarded to:

- Courses with 20 24 students, an additional \$100 per credit hour
- Courses with 25 29 students, an additional \$200 per credit hour
- Courses with 30 or more students, an additional \$300 per credit hour

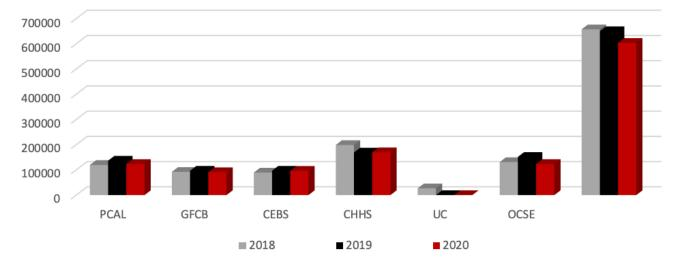
There were 16 instructors that received the additional compensation for a highly enrolled class.

Stipend data generated 1/24/20 and includes information from Regional Campuses and Cohort Programs. Fringe benefits are NOT included in these amounts.



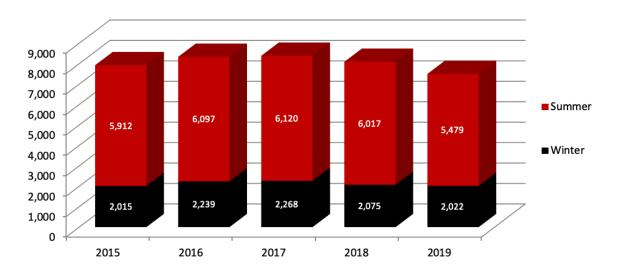
#### Number of Stipends





#### **Instruction Amounts by College**

Many students are taking both summer and winter courses in order to graduate sooner. In fact, 41% of the Winter 2019 students enrolled in a class in Summer 2019.





## WINTER TUITION \* \* RATES AROUND KENTUCKY

<b>WKU Winter Term</b> (January 6 - January 24)					
UG Resident	\$450				
UG Non-Resident	\$1,104				
UG Online	\$540				
GR Resident	\$607				

\$1,104	UG Non-Resic
\$540	UG Online
\$607	GR Resident
\$917	GR Non-Resid
\$707	GR Online

<b>Murray State</b> (December 16 - January 8)					
UG Resident	\$382				
UG Non-Resident	\$1,033				
UG Online	\$457				
GR Resident	\$544				
GR Non-Resident	\$800				
GR Online	\$544				

#### UK Winter Intersession (December 23 – January 14)

**GR Non-Resident** 

**GR** Online

UG Resident	\$501
UG Non-Resident	\$1,265
UG Online	\$570
GR Resident	\$726
GR Non-Resident	\$1,788

<b>EKU</b> (December 16 - January 10)					
UG Resident	\$421				
UG Non-Resident	\$421				
UG Online	\$421				
GR Resident	\$550				
GR Non-Resident	\$550				
GR Online	\$550				

#### Morehead State (December 16 – January 10)

UG Resident	\$374
UG Non-Resident	\$565
UG Online	Res + \$15/CH
GR Resident	\$570
GR Non-Resident	\$570
GR Online	Res + \$15/CH

NKU Winter Term
(December 16 – January 7)

UG Resident	\$413
UG Non-Resident	\$828
UG Online	\$448
GR Resident	\$613
GR Non-Resident	\$943
GR Online	\$653

## WINTER 2019 \* \* MARKETING

#### **TACTICS INCLUDED**

- Brochures in Learning Centers around campus
- Winter ads on campus digital screens
- Ads in College Heights Herald and online
- Banners around campus
- Registration Rally on campus
- Mass emails to students
- · Emails to advisors





### JANUARY 6 - 24, 2020

**Registration begins October 14th!** 

### Join us for the Winter Term Registration Rally THURSDAY, OCTOBER 17



# APPENDIX \* \*

Winter Term Weekly Progress Report

Special Instructional Assignment Form

**Correction Form** 

#### Winter 2020 Weekly Report Winter Term Enrollment, Head Count, and Credit Hour Summary

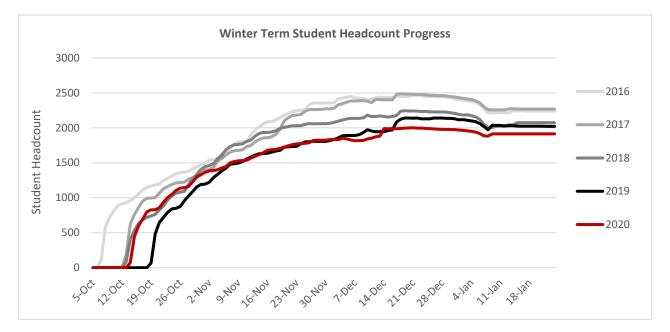
	1/24/2020					
College	Course Er	Course Enrollments		Credit	Difference	
	2019	2020	Difference	2019	2020	Difference
Potter College	529	482	-8.9%	1,579.00	1,444.00	-8.5%
College of Business	254	226	-11.0%	762.00	678.00	-11.0%
College of Education	299	319	6.7%	819.00	859.00	4.9%
College of Health & Human Services	563	556	-1.2%	1,649.00	1,651.00	0.1%
Ogden College	431	355	-17.6%	1,221.00	986.00	-19.2%
Totals	2,076	1,938	-6.6%	6,030.00	5,618.00	-6.83%
Student Profile Information	Course Er	rollments	Difference	Credit	Hours	Difference
	2019	2020	Dillerence	2019	2020	Difference
Online	1,449	1,447	-0.1%	4,277.00	4,269.00	-0.2%
Study Abroad	160	184	15.0%	478.00	552.00	15.5%

Study Abroad	160	184	15.0%	478.00
Head Count by Student Type	2019	2020	Diffe	rence
FRESHMEN	100	72	-28	-28.0%
SOPHOMORES	195	183	-12	-6.2%
JUNIORS	341	326	-15	-4.4%
SENIORS	676	689	13	1.9%
UG P1-POST BACCALAUREATE DEGREE SEEKING	25	17	-8	-32.0%
P2-3	1	0	-1	-100.0%
UN-UNDERGRADUATE NON DEGREE SEEKING	186	160	-26	-14.0%
AJ-ACADEMY JUNIORS	37	33	-4	-10.8%
AS-ACADEMY SENIORS	4	4	0	0.0%
UG Total	1,565	1,484	-81	-5.2%
MASTERS DEGREE	361	357	-4	-1.1%
GS-SPECIALIST STUDENT	8	9	1	12.5%
GR GRADUATE NON DEGREE SEEKING	67	42	-25	-37.3%
RANK 1	11	4	-7	-63.6%
DOCTORAL STUDENT	10	18	8	80.0%
GR Total	457	430	-27	-5.9%
Total Head Count	2,022	1,914	-108	-5.34%

\*These Student Type numbers are head count numbers, not course enrollments.

# Sections Offered by College	2019	2020	Difference		
Potter College	68	76	8	11.8%	
College of Business	22	19	-3	-13.6%	
College of Education	41	41	0	0.0%	
College of Health & Human Services	58	63	5	8.6%	
Ogden College	58	45	-13	-22.4%	
Total Sections	247	244	-3	-1.2%	

\*\*Dates for data are 1/18/19 and 1/24/20.



Term:		Form Instance:		:e:		Pre	epared by (WKl	JID)	Date
Pay ID	Amount	Index	Account	Campus	Location	Name:			
						Phone:			
Ľ۱	NK	U.					ce of the Provo ident for Acade		i
			1 1	/ /	cial Instruction	0			
teaching in su be reported or	rm is to be comp mmer. Do NOT c each individual ach individual for	complete this form. Only <b>(</b>	form unless	a stipend is b	eing paid for t	he assignme	ent. Only ONE I	Banner Inde	x Number can

			Employee	Informati	on				
WKUID		Employee I	Name						
Home Add	e Address City State Zip Code						ode		
Home Pho	one	Bao	ckground Check Co	mpleted?				KTRS Reti	ree?
			Course I	nformatio	n				
	On which cam	pus will the	courses listed belov	v be taught?				▼	
	Which Term?		<ul> <li>Part of Terr</li> </ul>	m				▼	
	<b>NOTE:</b> If courses I broadcast.	isted below	are web-based or N	√S, select the	e location fr	om whic	h the c	course is	
CRN	Course Subject, Number& Section	Prev. Taught	Calculated WorkLoad	Credit Hours	Part of Term	We Clas		Level, Salary or Emeritus	Projected Stipend*
							[	•	
	Course Title: Department:			Cohort or I	Dual Credit	:		Campus	::
	I certify that this employed in the second secon	oloyee has ti	he credentials need	ed to teach tl	his course.				
	1			r	<b>I</b>			]	
	Course Title: Department:			Cohort or I	L Dual Credit	<u> </u>	l	Campus	;;;;;;;;;;;;;;;;;;;;;;;;;;;;;;;;;;;;;;
	I certify that this emp	oloyee has ti	he credentials need	ed to teach tl	his course.				
				r	r	<b></b>			
	Course Title:		I	Cohort or I	Dual Credit	:		Campus	;; ;;
	Department:								
	I certify that this emp	ployee has t	he credentials need	ed to teach t	his course.				
	Course Title:			Cohort or I	Dual Credit			Campus	:

Departme	ent:	
🔲 l certi	ify that this employee has the credentials needed to teach this course.	
	Banner Index from which the courses listed will be paid:	Adjustment to the amount paid:
<b>Explanation:</b> Make ge above:	eneral comments in the space below and/or provide an explanation for a	any amount listed in the "Adjustment" field
		h
	Total amount paid for this Special	Instructional Assignment:
Western Kentucky Un Campus and/or Regic *I agree to teach this of determined by my coll	s is to certify my agreement to teach the classes(es) indicated above accordiversity. I understand that the class(es) may be held, at the University's d onal Campus sites or other designated locations. course with the understanding that my stipend will be set according to the llege. If more students enroll by the last add date, I understand that my st date than the required minimum set by my college, I understand my stipe	iscretion, on Main Campus, at the South e enrollment based stipend schedule as ipend may be increased. If fewer students
DEPARTMENT HEAD assigned. Enrollment	DS: PLEASE READ and CERTIFY: I certify that the above named individu must be at least for the course to be offered.	ual is fully qualified to teach the course(s)
<u> </u>	Get Data	
	Terms of Employment	
	ees to abide by the rules and policies of the academic unit and the Unive Dean's office or the Provost and Vice President for Academic Affairs.	ersity set forth in official publications or
vita, resume, or cre class per term. Inst	ms that he/she is fully qualified and prepared to teach the courses assigr edentials are accurate. Normally, University full-time staff members are p tructors who are retirees from Kentucky Teachers Retirement System (KT hours per fiscal year (July 1 - June 30). Questions about the 12 hour teac	ermitted to teach only one 3 credit hour (IRS) shall not be employed to teach more

- 3. The instructor agrees to meet each scheduled class at the time and place assigned by the Dean or Department Head and to administer the final course examinations and any required course evaluations as scheduled. In the event of an unavoidable absence, the instructor will notify the Department Head in time to arrange a substitute or to cancel the class. The instructor agrees to make arrangements with students so that work missed due to class cancellations may be made up.
- 4. For Part-Time Faculty: The instructor agrees to meet, as needed, before classes begin with the Department for orientation (including discussion of guidelines and syllabus preparation, selection and use of textbooks and materials, examination schedules, and specific requirements). Instructors shall not be employed to teach more than 12 semester hours at the undergraduate level or 6 hours at the graduate level (with the exception of KTRS retirees).
- 5. Students are to be provided a complete copy of the class syllabus, course requirements and basis for grading during the first week of classes, and to be given written notice of all subsequent changes in the syllabus, course requirements, and basis for grading. The instructor also agrees to post the syllabus on TopNet. The University reserves the right to terminate part or all of the agreement (i.e., one or more courses) at any time with prorated payment for classes already met by the instructor. Reasons for termination of this contract include, but are not limited to: insufficient enrollment, failure to adhere to academic unit and University policies, or unsatisfactory performance. An instructor may appeal employment termination or take grievances regarding unfair conditions to the Department Head for review. Such appeals or grievances are subject to final review by the Dean of the academic unit or his/her designee. In non-departmentalized colleges, the initial review shall be by the Dean with final review by the Provost and Vice President for Academic Affairs. This contract confers no credit toward tenure or any right of re-employment. This contract represents the entire agreement between the parties regarding this teaching assignment and supersedes all other understandings, written, or oral.

I understand that by addressing this eSignature form to another party affiliated with WKU and clicking the Send button, I am providing my electronic signature to this document.

#### **Enrollment Based Stipend Schedule**

For courses with high enrollment (based on the second day of class), an additional stipend will be paid to the instructor. • Courses with 20 to 24 students, an additional \$100 per credit hour.

- Courses with 20 to 24 students, an additional \$100 per credit hour.
   Courses with 25 to 29 students. an additional \$200 per credit hour.
- Courses with 30 or more students, an additional \$300 per credit hour.

directed to the retirement section in the Department of Human Resources.

Term:		Part of Term:				Prepared by (	Form #		
Pay ID	Amount	Index	Account	Campus Location		Name:			
						Phone:	Date:		
					Office of the Provost and Vice-President for Academic Affairs				
	(Use this form		ĊO	RRECT	ION FOR		ted on an SIA form)		

Employee Information								
WKUID		Employe	e Name					
Home Address		C	City		State	Zip Code		
Home Phone	ome Phone Email Address							
Course Information								
Which Term?				Part of Term:			▼	]
Location:			▼	Banner Index:				
CRN:				Calculated Workload:				
Credit Hours:								
In the space below	v, provide an expla	nation of	the correc	tion that needs to be made:	//			

Get Data

WKU eSignature Forms					
Main   Saved Forms   Sent Forms   Sent Forms Archive   Received Forms   Received Forms Archive   Email List   Log Off					
Send to email address	▼ And NOTE: Email addresses must include @wku.edu or @topper.wku.edu at the end.				
Comment					
	Send Save				





### (270) 745-2478 | wku.edu/winter | winter.term@wku.edu

© 2020 Western Kentucky University. Printing paid from state funds, KRS 57.375. WKU is a regionally accredited university. Western Kentucky University is an equal opportunity institution of higher education and upon request provides reasonable accommodations to individuals with disabilities. www.wku.edu/eoo