

April 2024





Management Team





Ken Branch General Manager 5 years Supporting WKU



Dan Uhls Maintenance Services 8 years Supporting WKU



Ronnie Allerkamp

HRL Operations

2 years Supporting

WKU

Angie Jackson Business Operations 28 years Supporting WKU



Kenny Johnson Environmental Services 2 years Supporting



Ray Murillo HRL Manager 4 years Supporting



Jennifer Mcleod Sodexo HR 10 years Supporting WKU



Gerald Belcher Environmental Services 8 years Supporting WKU



Mark Allen Energy Manager 5 years Supporting WKU



Kyle Davenport Campus Services 6 years Supporting WKU

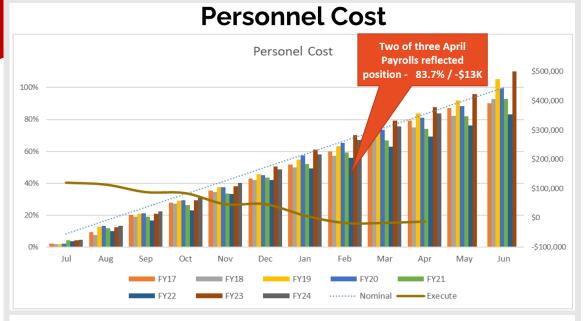


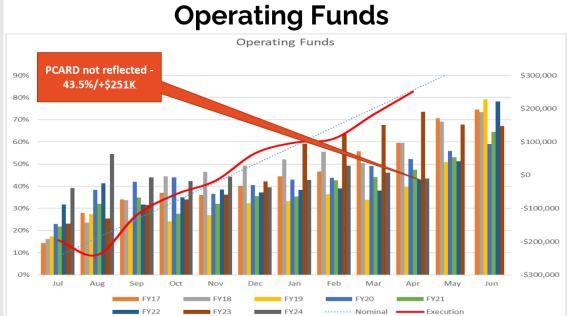
Carla Nally HRL Manager 10 years Supporting WKU

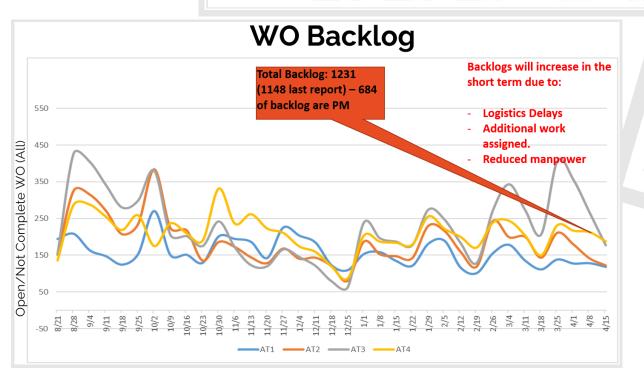




Maintenance Services

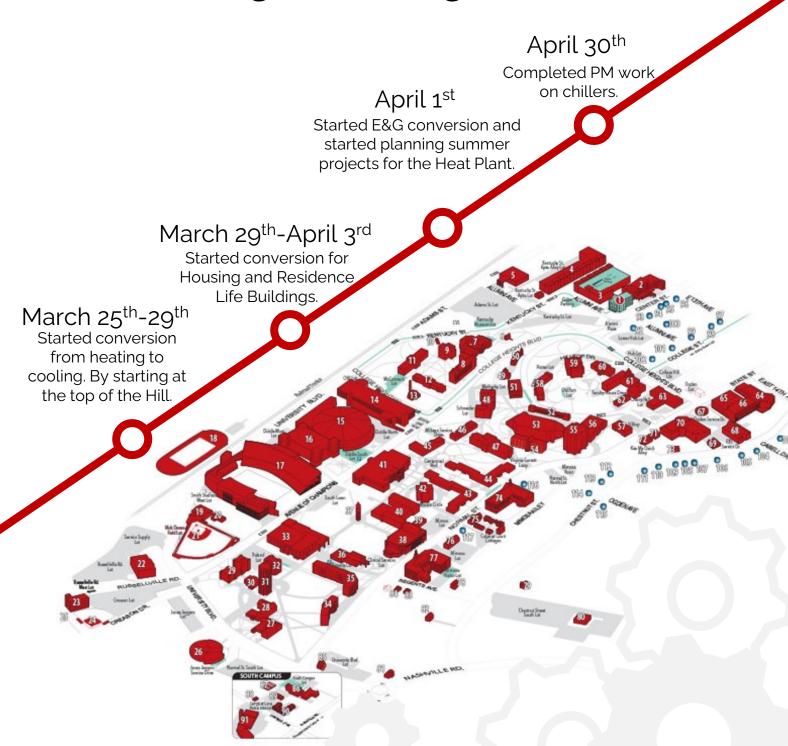






Operations

Heating to Cooling Transition

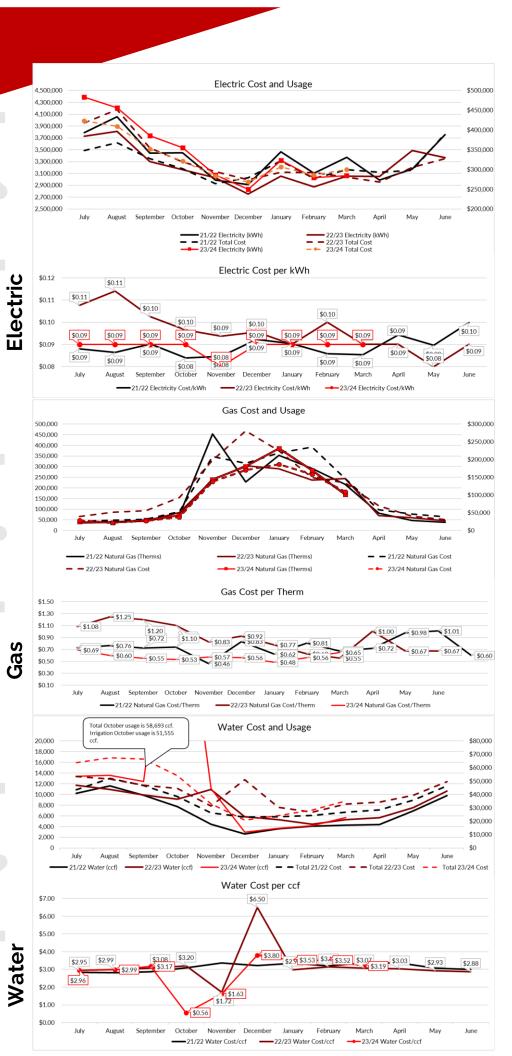


Plant Operations

Consistent with previous years.

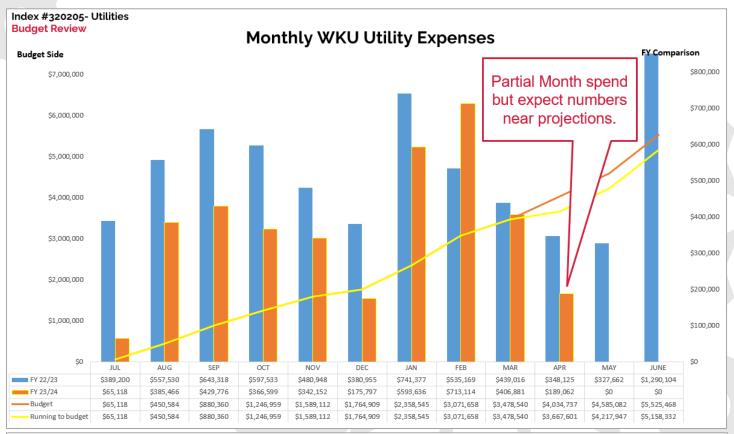
Gas usage is on track for the month.

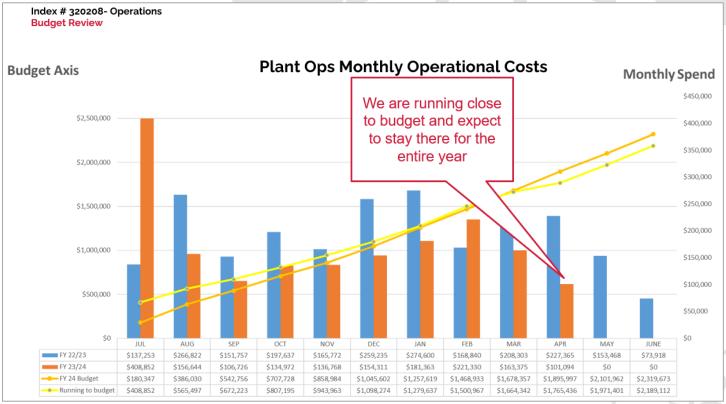
Normal range for water usage.



Plant Operations

Budget Reviews





Completed Projects

What: Installation of picnic tables on the patio of Academic Complex


Issue Addressed: The college requested picnic tables on the DSU side patio for students to utilize

Funding Source: PDC Project

(Tiffany)

Method: DFM Campus Services

Personnel



What: Landscape Enhancement

Issue Addressed: Addition of Mountain Fire Japonica to fill the void between boulders and crape myrtles

Funding Source: 191979 Landscape Improvements

Method: DFM Campus Services

Personnel



What: Landscape Enhancement

Issue Addressed: Purchase of new self-watering planters and Topiaries for front door of Minton Hall

Funding Source: Beautification

Fund

Method: DFM Campus Services

Personnel



Campus Services

Completed Projects



What: Sod at Music Hall

Issue Addressed: Bare ground area adjacent to Music Hall needed an upgrade. Located and dug out storm drain at bottom of the hill, graded, and laid sod

Method: DFM Campus Services Personnel

Funding: 320206



What: "Cut-thru" Enhancement

Issue Addressed: Vehicles are causing ruts along sidewalks. The addition of cobble stones to provide a turning radius of vehicle traffic and prevent future erosion

Method: DFM Campus Services Personnel

Funding: 320206



Business Operations

# % # % 4/1/2024 C001 - Not Used 0 0 0 0.0 0 0.0 0 C018 - Misc Electrical 0 0 0 0.0 0 0.0 0 C023 - Boiler Locked out 0 0 0.0 0 0.0 0 F002 - Electrical Equip 73 62 84.9 11 15.1 20 F005 - Fire & life safety equip 1 0 0.0 0 0.0 1 F009 - HVAC Installations 1061 656 61.8 354 33.4 84 F010 - Mechanical Equip 90 45 50.0 45 50.0 21 F011 - Heating Systems 13 11 84.6 2 15.4 0 F012 - Elevators & Escalators 5 5 100.0 0 0.0 1	Total Completed 0 0 0 31 1 438 66 2
Category Scheduled Open Completed during Report Period Scheduled Prior to 4/1/2024 C001 - Not Used 0 0 0.0 0 0.0 0 0.0 0 C018 - Misc Electrical 0 0 0.0 0 0.0 0 <td>Total Completed 0 0 0 31 1 438 66 2</td>	Total Completed 0 0 0 31 1 438 66 2
C001 - Not Used 0 0 0.0 0.0 0	0 0 31 1 438 66 2
C018 - Misc Electrical 0 0 0.0 0 0.0 0 C023 - Boiler Locked out 0 0 0.0 0 0.0 0 F002 - Electrical Equip 73 62 84.9 11 15.1 20 F005 - Fire & life safety equip 1 0 0.0 0 0.0 1 F009 - HVAC Installations 1061 656 61.8 354 33.4 84 F010 - Mechanical Equip 90 45 50.0 45 50.0 21 F011 - Heating Systems 13 11 84.6 2 15.4 0 F012 - Elevators & Escalators 5 5 100.0 0 0.0 1	0 0 31 1 438 66 2
C023 - Boiler Locked out 0 0.0 0 0.0 0 F002 - Electrical Equip 73 62 84.9 11 15.1 20 F005 - Fire & life safety equip 1 0 0.0 0 0.0 1 F009 - HVAC Installations 1061 656 61.8 354 33.4 84 F010 - Mechanical Equip 90 45 50.0 45 50.0 21 F011 - Heating Systems 13 11 84.6 2 15.4 0 F012 - Elevators & Escalators 5 5 100.0 0 0.0 1	0 31 1 438 66 2
F002 - Electrical Equip 73 62 84.9 11 15.1 20 F005 - Fire & life safety equip 1 0 0.0 0 0.0 1 F009 - HVAC Installations 1061 656 61.8 354 33.4 84 F010 - Mechanical Equip 90 45 50.0 45 50.0 21 F011 - Heating Systems 13 11 84.6 2 15.4 0 F012 - Elevators & Escalators 5 5 100.0 0 0.0 1	31 1 438 66 2
F005 - Fire & life safety equip 1 0 0.0 0 0.0 1 F009 - HVAC Installations 1061 656 61.8 354 33.4 84 F010 - Mechanical Equip 90 45 50.0 45 50.0 21 F011 - Heating Systems 13 11 84.6 2 15.4 0 F012 - Elevators & Escalators 5 5 100.0 0 0.0 1	1 438 66 2
F009 - HVAC Installations 1061 656 61.8 354 33.4 84 F010 - Mechanical Equip 90 45 50.0 45 50.0 21 F011 - Heating Systems 13 11 84.6 2 15.4 0 F012 - Elevators & Escalators 5 5 100.0 0 0.0 1	438 66 2
F010 - Mechanical Equip 90 45 50.0 45 50.0 21 F011 - Heating Systems 13 11 84.6 2 15.4 0 F012 - Elevators & Escalators 5 5 100.0 0 0.0 1	66
F011 - Heating Systems 13 11 84.6 2 15.4 0 F012 - Elevators & Escalators 5 5 100.0 0 0.0 1	2
F012 - Elevators & Escalators 5 5 100.0 0 0.0 1	
	1
F013 - Gas Installations 12 10 83.3 2 16.7 1	3
F016 - Doors 20 0 0.0 19 95.0 1	20
F019 - Signage 1 1 100.0 0 0.0 0	0
F021 - Catering Equip 0 0 0.0 0 0.0 0	0
F024 - Audio Visual 0 0 0.0 0 0.0 0	0
F025 - Site Infrastructure 4 3 75.0 1 25.0 0	1
F027 - Control Panels 2 2 100.0 0 0.0 0	0
F028 - Generators 41 29 70.7 11 26.8 9	20
F029 - Lifting Equip 0 0 0.0 0 0.0 0	0
F032 - A/C Equipment 223 185 83.0 34 15.2 1	35
F037 - Pipework 114 85 74.6 26 22.8 12	38
F038 - Pumps 89 60 67.4 29 32.6 13	42
F039 - Chillers 57 17 29.8 39 68.4 0	39
F041 - Specialist Equipment 0 0 0.0 0 0.0 0	0
F042 - Water Treatment 0 0 0.0 0 0.0 0	0
F043 - Health & Safety 0 0 0.0 0 0.0 0	0
F045 - Appliances 0 0 0.0 0 0.0 0	0
F047 - Sewerage 1 1 1 100.0 0 0.0 0	0
F048 - Medical Gas 1 1 100.0 0 0.0 0	0
F055 - Inspections 1 0 0.0 1 100.0 0	1
F056 - Laboratory Equipment 0 0 0.0 0 0.0 0	0
F059 - Grounds Equipment 60 28 46.7 32 53.3 15	47
F061 - Valves 0 0 0.0 0 0.0 0	0
F062 - Tools 0 0 0.0 0 0.0 1	1
F064 - Hospital Equipment 0 0 0.0 0 0.0 0	0
F066 - Lighting 1 0 0.0 1 100.0 0	1
F070 - Compressors 11 9 81.8 2 18.2 1	3
F072 - Tanks 86 84 97.7 2 2.3 1	3
F076 - Paint Equipment 1 1 100.0 0 0.0 0	0
F082 - Vehicles 0 0 0.0 0 0.0 0	0
-none- 1288 382 29.7 819 63.6 188	1007
Total: 3256 1677 51.5% 1430 43.9% 370	1800

75.5%
PRO work orders completed

21.6%
PM work orders completed

65.6%
RM work orders completed

Work Order Statistics by Work Type Period 4/1/2024 through 4/30/2024

Status of Work Orders Scheduled during Report Period						Work Orders Completed during Report Period	
Work Type	Scheduled	Open as of 4/30/2023		Completed during Report Period		Scheduled Prior to	Total
		#	%	#	%	4/1/2024	Completed
NCW	0	0	0.0	0	0.0	0	0
PM	1727	1332	77.1	373	21.6	172	545
PMMAND	0	0	0.0	0	0.0	0	0
PRO	607	147	24.2	458	75.5	104	562
PROJ	4	4	100.0	0	0.0	2	2
QUOTE	0	0	0.0	0	0.0	0	0
RM	907	187	20.6	595	65.6	92	687
SAF	1	1	100.0	0	0.0	0	0
SP	10	6	60.0	4	40.0	0	4
otal:	3256	1677	51.5%	1430	43.9%	370	1800

Employee and Community Engagement

0

WKU Bring Your Kids to Work Day:

DFM Carpentry shop helped the kids of WKU faculty and staff build their own birdhouses supplied by Sodexo.















Recognition

Customer Experience nominations

Environmental Services Attendants





Michael Cowles

ESA Kudos Thank you for keeping this so clean and beautiful!



Sherry Martin



Eric Hodges

Angie Jackson



Ronnie Allerkamp



Mark Allen

WKU Janitors


Welcome

NEW employees to DFM

Jonathan Bolden 3.28.2024 Allye Adams 3.21.2024 Janie Cubillas Silva 3.14.2024 Osmani Moreno Dominguez 3.14.2024

Ana Perez Huertas 3.12.2024 Marshall Jordan 3.5.2024





Our Mission

Guided by our shared value, each one of us is fully empowered to consistently exceed the expectations of the university to insure a safe, clean and stimulating learning, working and living environment for all involved. To this end, we will provide the most efficient and effective routine and preventative maintenance services needed to support the strategic goals of Western Kentucky University.

